


# Welcome Broncos to the 4th grade family!

You're not in 3<sup>rd</sup> grade anymore! It's time to learn about how appealing 4<sup>th</sup> grade is and our expectations from you.

## The AWESOME fourth grade teachers:



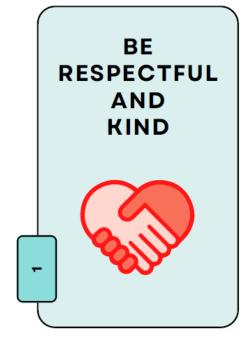
- Mrs. Johnson- Math
- Mrs. Grubbs-Social Studies & Science
- Ms. Lin- ELA

## Important people to know

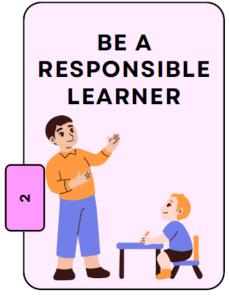
- Mr. Elissetche / "Mr. E" Principal
- Ms. Hunter Assistant Principal
- Ms. Davis School Counselor
- Ms. Montes School Nurse
- Outclass Teachers:
  - ■Ms. Silva Art
  - ■Ms. McCoy Music
  - Mrs. Young Library
  - ■Coach Govea PE

#### Be a kind and responsible Bronco!

#### THE BIG 3



 Be respectful to everyone



- Listen and follow directions
- responsibility for your work and choices



- Keep hands, feet, and objects to yourself
- Respect others' feelings and property

#### Arrival to school

- The building opens at 7:30
- Tardy bell rings at 8:05
- You may get in the breakfast line BEFORE you walk to the 4<sup>th</sup> grade hallway



- When you arrive (or after eating breakfast), come directly to your hallway. You do not have permission to wander around the building.
- At your hallway, sit down next to your homeroom class.
  - Voice level 0
  - Scoot up as much as possible
  - You can read, study, or do homework.
  - There are NO electronics or toys
  - Do not enter the classroom without permission

#### Tardies

- You need to be <u>inside your classroom</u> by 8:05.
- Aim to arrive by 7:55 at the latest every day.
- Once the bell rings at 8:05 you are tardy.
- In 4<sup>th</sup> grade, it is your responsibility to be proactive and set an alarm clock and wake up on time.



# Hallways

- Follow hallway expectations at **all** times:
  - 3 inches (or more) from the wall. **No touching the wall**.
  - 2 hands by your side
  - 1 straight line
  - 0 voices
- The hallways are a NO talking zone. You must remember that other grade levels are working while we are walking. They appreciate a quiet work environment.
- Stay on the RIGHT side of the hallway
- Walk at all times in the hall. Safety first!





# Restroom

- We will take class restroom breaks. Please only ask to go during class during non-teaching times.
- Follow the 1-2-1 rules:
  - 1 flush
  - 2 pumps of soap count to 20 when you wash
  - 1 paper towel
- Level 0 in the hallway.
- Keep your hands to yourself and use the restroom correctly.
- Think "win-win." We all want to use a clean bathroom, so do your part to keep it clean! Make sure to throw your trash away!



# Materials

It is your responsibility to have your required materials with you every day:



- Homeroom will keep their extra supplies in the pockets.
- If you forget any of your art supplies, you will borrow from the Borrow Basket. Put the item back when you are finished with it.





# Electronics


- Each class will have a class set of laptops that we will use on a regular basis starting soon.
- You may have a phone at school for emergencies only. It must be on silent and in your backpack at all times.



- You may NOT get your phone out without permission at any time.
- Once we start doing activities on the laptops, you may bring your own laptop or tablet if you choose. Make sure to bring the charging cable. We cannot help you with tech issues with your own device.

# Pencil Sharpener

- Each teacher has an electric pencil sharpener.
- You can only sharpen colored pencils in Mrs. Johnson's sharpener.
- As long as you use it responsibly, you can sharpen your pencils whenever you need to, as long as the teacher isn't talking.





# Tracking Behavior - Clipboard

- Each homeroom class will have a class clipboard with everyone's names and a chart for the week.
- Not following expectations means you will receive a "mark" on that day.
- We will record your marks weekly in your Tuesday folder, and we can write notes in the agenda or send emails when needed.



# Tracking Behavior - Clipboard






1- Talking	5- Disrepecting teacher	9. Reading Log	13. Lunch
2. Restroom	6. Hallway	10. Reading HW	14. Outclass
3- Not following directions	7- Misusing materials/computer	11. Math HW	15. Recess
4- Disrepecting others	8. Dismissal	12. Agenda not signed	16. Signed Binder

#### Behavior Binder

- Each homeroom will also have a behavior binder.
- If you make a bad behavior choice that is serious, you will write a reflection in the binder. These are called "Level 1 Offenses."
- We will take a picture of your entry and email it to your parents.
- If you have 3 level 1 offenses, it becomes level 2, and we may need to meet with the administrators.




I understand that classroom rules must be followed to protect the right of every student, including myself, to learn and to enjoy school. Any future misconduct may be documented on a Level 1 behavior form, which may be referred to our school administrators.

Please acknowledge receiving this letter by signing at the bottom so that I may return it to my teachers tomorrow. Thank you for your support.

#### Positive Behavior Sticker Chart

- Every week when you get your Tuesday folder, we will look at the behavior clipboard and conference with you about how your week went.
- If you had no marks at all, you will get 2 stickers.
- If you had between 1-3 marks, you will get 1 sticker. (If you signed the binder, no stickers.)
- Every time you fill a row, you get a prize. ©
- ■If you fill the front side of the chart, you get invited to a special lunch with Mrs. J in May. ©





Are you CHARGED up for 4th grade? We are so happy you are here ©