







2022-2023 Texas Performance Standards Project

(TPSP) Guide











Table of Contents

Introduction	i
TPSP for Gifted and Talented Students	i
Requirements & Expectations	2
Documentation Forms for each student:	
Group Sizes	4
Timelines	4
Primary (Grades K-2)	4
Intermediate (Grades 3-5)	4
Middle School (Grades 6-8)	
High School (Grades 9-12)	4
Calendar of Events for All Campuses	
August 2022	
September 2022	
October 2022	
November 2022	
February 2023	
March 2023	
April 2023	8
Steps for Facilitation	9
Campus Showcase Information	10
FBISD Gifted and Talented Showcase Information	11
COGS - Campus TPSP Contact	12
COGS Duty Timeline	
Administrators	13
Campus Administrator Roles	
Documentation Forms for each student:	13
TPSP Options for Students	14
Kindergarten TPSP Options	
First Grade TPSP Options	16

Second Grade TPSP Options	17
Third Grade TPSP Options	18
Fourth Grade TPSP Options	19
Fifth Grade TPSP Options	20
Sixth Grade TPSP Options	21
Seventh Grade TPSP Options	22
Eighth Grade TPSP Options	23
Ninth Grade TPSP Options	24
Tenth Grade TPSP Options	25
Eleventh Grade TPSP Options	26
Twelfth Grade TPSP Options	27
Grades K-2 Documentation	28
Letter to Students	30
Letter to Students Grades 3-5 Documentation	
	31
Grades 3-5 Documentation	31
Grades 6-8 Documentation	31 31
Grades 3-5 Documentation Grades 6-8 Documentation Grades 9-12 Documentation	31 31 31
Grades 3-5 Documentation Grades 6-8 Documentation Grades 9-12 Documentation Links to Grades K-2 Online Documentation	31 31 31 31

Introduction

TPSP for Gifted and Talented Students

The Texas State Plan for the Education of Gifted/Talented Students requires districts to offer "a continuum of learning experiences that leads to the development of advanced-level products such as those provided through the Texas Performance Standards Project (TPSP)." The purpose of the Texas Performance Standards Project (TPSP) is to capture the high levels of academic performance of gifted/talented students through independent research aligned with the Texas Essential Knowledge and Skills (TEKS). Additional information about the TPSP may be found at www.texaspsp.org.

All identified Gifted and Talented students must have choice of which TPSP(s) they would like to complete. Each task provides guided instruction and opportunities for independent research in multiple content areas. Although the TPSP/GT Project is a part of program services for gifted students, teachers may use the project to provide enriched academic opportunities for all students.

Requirements & Expectations

All students in grades 1-7 are <u>required</u> to complete a TPSP.

New in 2022-2023

 All students in grades 8-12 must be provided the opportunity to complete a TPSP by their campus. They are <u>not required</u> to complete a TPSP.

New in 2022-2023

- All students will choose their own TPSP. Teachers <u>do not</u> assign the TPSP for students.
- Identifying facilitating teachers is a campus decision (Elementary is homeroom or content teacher; Secondary may vary).
- Most of the project should be completed at school (~85%).
- Identified students should be provided opportunities to work on TPSPs during intervention/enrichment blocks, advisory periods, or after demonstrating mastery in classroom content at the teacher's discretion.

Requirements & Expectations

- Students will choose and complete a TPSP aligned with their current grade level.
- Teachers will facilitate and document student progress (to be monitored by administrators).

Documentation Forms for each student:

- 1. Student Profile and Participation Agreement
- 2. Letter to Student
- 3. Letter to Parent/Guardian
- 4. Topic Submission
- 5. Research Plan/Proposal
- 6. Project Due Dates
- 7. Product Proposal
- 8. Assessment Rubric
- 9. Weekly Planners
- 10. Periodic Progress Checks
- 11. Primary Resource Form
- 12. Secondary Resource Form
- 13. Letter to Mentor (*HS only/if applicable)
- 14. Mentor Guidelines (*HS only/if applicable)

Group Sizes

- Grades K-3: Students may work in groups (maximum of 3)
- Grades 4-8: Students may work with a single partner
- *Each student must contribute their own independent research to the project
- Grades 9-12: Students will work independently

Primary (Grades K-2)

- Complete project over an extended period (minimum 6-9 weeks).
- Most of the research should be completed at school with teacher facilitation.
- Kindergarten projects begin in March.
- Allow at least 4 weeks for projects.

Intermediate (Grades 3-5)

- Complete project over an extended period (9-15 weeks).
- Most of the research will be completed at school with teacher facilitation.
- Partner projects must be provided the opportunity to complete the final product at school.

Middle School (Grades 6-8)

- Complete project over an extended period (9-15 weeks).
- Most of the research should be completed at school.

High School (Grades 9-12)

- Complete project over an extended period (9-15 weeks).
- Most of the research should be completed at school.

Summer 2022

• Complete mandatory TPSP professional development and review TPSP guide.

August 2022

- Week of August 22 All campuses introduce TPSP to identified Gifted and Talented students (e. g. can be done at open house, group presentations, classroom presentations, or a different way devised by the campus).
- Campuses send initial communication to students and parents/guardians in the form of the Student Profile and Participation Agreement (to be returned by September 9).

September 2022

- Week of September 12 Teachers provide Letter to Students, Letter to Parents, and Topic Submission forms to appropriate stakeholders.
- Week of September 19 Students explore TPSP options to identify their choice of TPSP to complete.
- Week of September 26 Students turn in Topic Submission forms for final teacher approval. Teachers distribute Research Plan/Proposals to students. Teachers review chosen TPSP and identify how to integrate into lesson planning.

October 2022

- Week of October 10 Teachers will begin to conference with students to review completed Research Plan/Proposals, complete Project Due Dates form (this will establish dates for beginning and finishing each individual project along with periodic progress checks), and introduce assessment rubrics.
- October 21 Conferences should be completed with all participating students and documentation folders established.
- Week of October 24 COGS set up shared monitoring system and teachers populate their students and TPSPs (indicate students that have chosen not to participate). Student work begins.

^{*}GT Department will populate secondary campus students*

October 24-February 24

 Students will work on and complete TPSPs, submit Product Proposal forms, fill out weekly planners, complete primary and secondary resources sheets, periodically meet with teachers using previously scheduled progress checks, and follow dates established on Project Due Dates form.

November 2022

- November 1-11 Campus COGS will lead meeting to establish a date in March for campus showcase, campus showcase format, and form an assessment committee of 3-6 members (GT teachers, administrators, counselors eligible for committees).
- Week of November 14 Share determined date, format, and assessment committee members with campus and GT Department (joseph.cahill@fortbendisd.com).

February 2023

- Week of February 6 COGS create and distribute campus showcase advertisement to all stakeholders.
- **February 24** Student work period for TPSP closes and they prepare presentation for campus showcase.

March 2023

- Campus showcases will be held to determine representatives for the district Gifted and Talented Showcase.
- By the end of March, report all campus representative names to the GT Department (joseph.cahill@fortbendisd.com) on one form.

April 2023

 District Gifted and Talented Showcase will be held at the Wheeler Field House (if possible, if not possible communication about a different format will be shared).

Steps for Facilitation

- Introduce TPSP to all identified Gifted and Talented students and stakeholders.
 - Begin documentation process with documents identified in calendar timeline.
 - TPSP topic approval process (includes teacher reviewing TPSP content for lesson integration).
 - Facilitate the TPSP process: Establish timeline for completion with check-ins, answer questions, provide feedback, etc.
 - Inform students and parents of campus TPSP Showcase date (determined by campus).
 - View student presentations in preparation for campus showcase.
- Participate in campus showcase as support or as a judge if on the committee.

Campus Showcase Information

All campus showcases will take place in March 2023

- Students present to other classes invite other classes to hear your students present their projects in class.
- Campus project fair invite the student body to hear students share projects in a format similar to science fair.
- Campus GT Project Showcase invite parent and school community to hear students share their projects.
- Campus Showcase will determine FBISD Gifted and Talented Showcase representatives.
- 2. Each campus committee formed by the COGS will use appropriate TPSP Assessment Rubrics to determine representatives.
- 3. Campuses may submit a maximum of two representatives per grade level for the FBISD Gifted and Talented Showcase.

FBISD Gifted and Talented Showcase Information



April 2023

The FBISD Gifted and Talented Showcase will be held at the Wheeler Field House (if possible, if not possible communication about a different format will be shared).

- Each campus can submit a maximum of two representatives per grade level.
- Campus representatives will be determined by the TPSP Assessment Committees created by each campus during campus Gifted and Talented Showcases.
- The FBISD Gifted and Talented Showcase will take place by feeder pattern and be held over multiple nights during the week.

COGS – Campus TPSP Contact

The Campus COGS will serve as the Gifted and Talented advocate and contact for their campus. They will support their campus GT teachers and provide support with any questions regarding the TPSP Guide. Their role also includes the following duties related to TPSP:

COGS Duty Timeline

<u>August 2022 – February 2023</u>

• Follow timeline calendar to facilitate TPSP for their campus.

October 2022

Create, share, and populate monitoring system with your campus and GT
 Department (*GT Department will populate secondary campus students*).

November 2022

- Establish campus showcase date.
- Determine campus showcase format.
- Form TPSP assessment committee.
- Share all information regarding these decisions with the GTDepartment (joseph.cahill@fortbendisd.com).

February 2023

 Create and distribute campus showcase advertisement to all stakeholders (e.g. – campus staff, administrators, students, parents, community, etc.).

March 2023

- Coordinate and run campus showcase.
- Report all campus representatives for the FBISD Gifted and Talented Showcase to Dr. Joseph Cahill (joseph.cahill@fortbendisd.com) in one document.

April 2023

• Support the FBISD Gifted and Talented Showcase (sign-up forms will be provided by the GT Department).

***Campus COGS can be found here: COGS Search ***

Administrators

Campus administrators (Principals, Associate Principals, Assistant Principals, and GT administrators) will serve as the Gifted and Talented advocates and monitor progress on their campuses.

Campus Administrator Roles

Administrators will support their campus GT teachers by ensuring the following:

- Timelines are followed.
- Monitoring system is in place.
- Documentation folders contain the correct documents.

Documentation Forms for each student:

- 1. Student Profile and Participation Agreement
- 2. Letter to Student
- 3. Letter to Parent/Guardian
- 4. Topic Submission
- 5. Research Plan/Proposal
- 6. Project Due Dates
- 7. Product Proposal
- 8. Assessment Rubric
- 9. Weekly Planners
- 10. Periodic Progress Checks
- 11. Primary Resource Form
- 12. Secondary Resource Form
- 13. Letter to Mentor (*HS only/if applicable)
- 14. Mentor Guidelines (*HS only/if applicable)

TPSP Options for Students

Kindergarten TPSP Options

Kindergarten TPSP Options

All Gifted and Talented students should be provided choice as to which TPSP(s) they would like to complete. Below is a blueprint of the options available for newly identified Kindergarten students. Click on any of the pictures to find more information about each of the projects.



- Kindergarten students should be provided a minimum of 3-4 weeks to complete projects.
- Most of the work needs to be completed at school.
- Students may work individually or in groups with a maximum of 3 students.













*Please share an electronic copy with all GT parents/guardians and link the form in Schoology for student access.

First Grade TPSP Options

First Grade TPSP Options

All Gifted and Talented students must have choice of which TPSP(s) they would like to complete. Below is a blueprint of the options available at the first grade level. Click on any of the pictures to find more information about each of the projects.

- First grade students should be provided a minimum of 6-9 weeks to complete projects.
- Most of the work needs to be completed at school.
- Students may work individually or in groups with a maximum of 3 students.















^{*}Please share an electronic copy with all GT parents/guardians and link the form in Schoology for student access.

Second Grade TPSP Options

Second Grade TPSP Options

All Gifted and Talented students must have choice of which TPSP(s) they would like to complete. Below is a blueprint of the options available at the second grade level. Click on any of the pictures to find more information about each of the projects.



- Second grade students should be provided a minimum of 6-9 weeks to complete projects.
- Most of the work needs to be completed at school.
- Students may work individually or in groups with a maximum of 3 students.






















^{*}Please share an electronic copy with all GT parents/guardians and link the form in Schoology for student access.

Third Grade TPSP Options

Third Grade TPSP Options

All Gifted and Talented students must have choice of which TPSP(s) they would like to complete. Below is a blueprint of the options available at the third grade level. Click on any of the pictures to find more information about each of the projects.



- Most of the work needs to be completed at school.
- Students may work individually or in groups with a maximum of 3 students.



















*Please share an electronic copy with all GT parents/guardians and link the form in Schoology for student access.

Fourth Grade TPSP Options

Fourth Grade TPSP Options

All Gifted and Talented students must have choice of which TPSP(s) they would like to complete. Below is a blueprint of the options available at the fourth grade level. Click on any of the pictures to find more information about each of the projects.

- Fourth grade students should be provided a minimum of 9-15 weeks to complete projects.
- Most of the work needs to be completed at school.
- Students may work individually or with a single partner.















*Please share an electronic copy with all GT parents/guardians and link the form in Schoology for student access.

Fifth Grade TPSP Options

Fifth Grade TPSP Options

All Gifted and Talented students must have choice of which TPSP(s) they would like to complete. Below is a blueprint of the options available at the fifth grade level. Click on any of the pictures to find more information about each of the projects.

- Fifth grade students should be provided a minimum of 9-15 weeks to complete projects.
- Most of the work needs to be completed at school.
- Students may work individually or with a single partner.

























*Please share an electronic copy with all GT parents/guardians and link the form in Schoology for student access.

Sixth Grade TPSP Options

Sixth Grade TPSP Options

All Gifted and Talented students must have choice of which TPSP(s) they would like to complete. Below is a blueprint of the options available at the sixth grade level. Click on any of the pictures to find more information about each of the projects.

- Sixth grade students should be provided a minimum of 9-15 weeks to complete projects.
- Most of the work needs to be completed at school.
- Students may work individually or with a single partner.















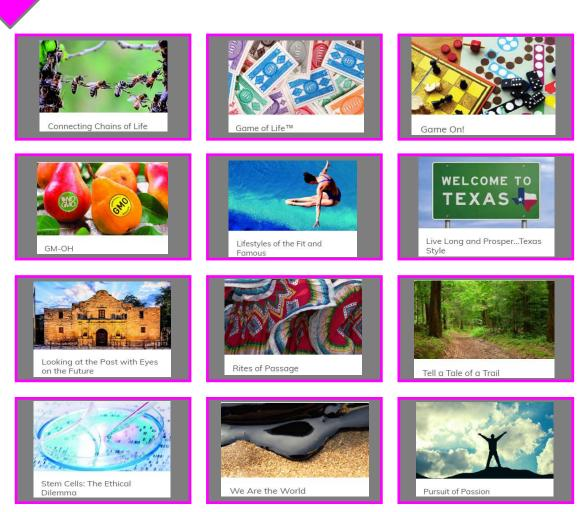
^{*}Please share an electronic copy with all GT parents/guardians and link the form in Schoology for student access.

Seventh Grade TPSP Options

Seventh Grade TPSP Options

All Gifted and Talented students must have choice of which TPSP(s) they would like to complete. Below is a blueprint of the options available at the seventh grade level. Click on any of the pictures to find more information about each of the projects.

- Seventh grade students should be provided a minimum of 9-15 weeks to complete projects.
- Most of the work needs to be completed at school.
- Students may work individually or with a single partner.



*Please share an electronic copy with all GT parents/guardians and link the form in Schoology for student access.

Eighth Grade TPSP Options

Eighth Grade TPSP Options

All Gifted and Talented students must have choice of which TPSP(s) they would like to complete. Below is a blueprint of the options available at the eighth grade level. Click on any of the pictures to find more information about each of the projects.

- Eighth grade students should be provided a minimum of 9-15 weeks to complete projects.
- Most of the work needs to be completed at school.
- Students may work individually or with a single partner.





















*Please share an electronic copy with all GT parents/guardians and link the form in Schoology for student access.

Ninth Grade TPSP Options

Ninth Grade TPSP Options

All Gifted and Talented students must have choice of which TPSP(s) they would like to complete. Below is a blueprint of the options available at the ninth grade level. Click on any of the pictures to find more information about each of the projects.

- Ninth grade students should be provided a minimum of 9-15 weeks to complete projects.
- Most of the work needs to be completed at school.
- Students will work individually.











*Please share an electronic copy with all GT parents/guardians and link the form in Schoology for student access.

Tenth Grade TPSP Options

Tenth Grade TPSP Options

All Gifted and Talented students must have choice of which TPSP(s) they would like to complete. Below is a blueprint of the options available at the tenth grade level. Click on any of the pictures to find more information about each of the projects.

- Tenth grade students should be provided a minimum of 9-15 weeks to complete projects.
- Most of the work needs to be completed at school.
- Students will work individually.











*Please share an electronic copy with all GT parents/guardians and link the form in Schoology for student access.


Eleventh Grade TPSP Options


Eleventh Grade TPSP Options

All Gifted and Talented students must have choice of which TPSP(s) they would like to complete. Below is a blueprint of the options available at the eleventh grade level. Click on any of the pictures to find more information about each of the projects.



- Eleventh grade students should be provided a minimum of 9-15 weeks to complete projects.
- Most of the work needs to be completed at school.
- Students will work individually.













*Please share an electronic copy with all GT parents/guardians and link the form in Schoology for student access.


Twelfth Grade TPSP Options


Twelfth Grade TPSP Options

All Gifted and Talented students must have choice of which TPSP(s) they would like to complete. Below is a blueprint of the options available at the twelfth grade level. Click on any of the pictures to find more information about each of the projects.

- Twelfth grade students should be provided a minimum of 9-15 weeks to complete projects.
- Most of the work needs to be completed at school.
- Students will work individually.













*Please share an electronic copy with all GT parents/guardians and link the form in Schoology for student access.

Grades K-2 Documentation

Click on the document name to go this page in this manual.

Document Name	Description of Use
Student Profile and Participation Agreement	Use this form to collect basic student information and to document student and parent agreement.
Letter to Students	Use this letter to outline an overview of TPSP, detail the support students can expect, timelines, and assessment information.
Letter to Parents/Guardians	Use this letter to outline an overview of TPSP, detail the school supports for the student, timelines, assessment information, and the parent/guardian role in the project.
Topic Submission and Approval	Use this form for students to identify their chosen project, provide justification for their choices, and identify supports.
Research Plan/Proposal	Use this form to facilitate the creation of a research plan and identify potential resources for students.
	Job Aide included
Project Due Dates for Students	Use this form to establish and document dates for project milestones and completion.
Product Proposal	Use this form to facilitate the creation of a plan to identify and create a product.
Primary Grade Level TPSP Assessment Rubric	Use this rubric to evaluate student performance on their selected task.
Periodic Progress Check	Use this form to document student progress at previously identified dates.
Weekly Planner	Students can use this form to identify daily and weekly goals related to their project.
Primary Resource Process Sheet	Students can use this form to document their learning from a primary resource.
Secondary Resource	Students can use this form to document their learning
Process Sheet	from a secondary resource.

Student Profile and Participation Agreement

Texas Performance Standards Project

Student Profile and Participation Agre	ement	
Name:		
School:		
Home Address:		
City:	Zip Code:	
Student I.D. Number:		
Ethnicity (Circle one): African American Hispan	nic White Other	
Gender (Circle one): Male Female		
Course enrolled in as a participant:		
	s I submit will not be returned to me, so I should keep id that my project may be used for future training; if so	
Student signature:	Date:	
participation. I understand that written materials	formance Standards Project. I approve of my child's Is my child submits will not be returned, so he/she so understand that my child's project may be used for o disguise his/her identity.	,
Parent/Guardian signature:	Date:	
Printed name:		
Please return to your teacher.		

Copyright © 2006-2012 Texas Education Agency

Letter to Students

Texas Performance Standards Project

PRIMARY GRADE LEVEL (K-2)

Sample Student Letter

Dear Student:

Thank you for participating in the Texas Performance Standards Project! You will have the opportunity to explore one of your areas of interest in depth. If you are interested in science, you will conduct studies much as a laboratory scientist would do. If you would like to be a published poet, you might like to focus on taking a poem from conception to publication. Many students graduate from high school, and even college, without these valuable experiences.

You will be given a structure for your participation, but it will be up to you to identify an important question that is of interest to you to explore. Your project should reflect professional quality work in at least one of the following areas: English language arts and reading, mathematics, science, and/or social studies.

Projects

A project consists of the long-term development of a question or idea that is significant to professionals in the specified field of study. Grounded in the content of the Texas Essential Knowledge and Skills (TEKS), the project will develop an important content-area question or idea in depth and will not necessarily reflect broad content knowledge of the field. Additionally, the project will demonstrate the use of sophisticated and advanced research methods and the use of technology appropriate to the field of study. The project will result in learning that is demonstrated through products or performances appropriate to and comparable in quality to those of a professional who works in the field of study. A project consists of a product, abstract, process record, and presentation/question-and-answer session.

The selection of the format of the product must convey the knowledge and skills learned in the project. The **product** is the focus of the scoring process. This culmination of your comprehensive study must exhibit mastery of content and thinking skills. Developing the final product is the focus of your learning process. The final product may be in one of the following formats:

- A written product such as a formal paper, website, or literary work
- A performance such as an exhibit or theatrical production

Along with the product, you will submit a **process record** that documents your learning advancement. The process record may consist of, but is not limited to, an outline, log, journal, notes of mentor meetings, weekly progress reports, drafts of previous versions, and/or bibliography. The format of the process record should enable a reviewer to follow your learning throughout the project.

You will summarize the project in a formal abstract.

You will also make a **public presentation**, consisting of a brief explanation of the project and a **question**and-answer session with the audience. I may have additional requirements.

The TPSP was originally developed as a pilot targeting grades, 4, 8, and exit level. Most materials have been revised to address Primary, Intermediate, Middle School, and High School/Exit grade levels, however, users may find occasional references to the pilot grades.



Copyright © 2006-2012 Texas Education Agency

Texas Performance Standards Project

PRIMARY GRADE LEVEL (K-2)

Though page and time limits are not specified, the length of the product, abstract, process record, and public presentation should be sufficient to convey the information without being superfluous and thorough enough to communicate your message.

Support

You will be supported in a variety of ways during the course of this project.

- The educator responsible for guiding you through the project is your teacher.
- A person with content expertise in your area of study and who works closely with you on the project will be your mentor.
- Other educators, such as counselors, library/media specialists, campus administrators, and district
 and regional gifted/talented coordinators, will help you locate resources and provide additional
 support as needed.

Timelines

You, your mentor, and I will establish interim timelines for the project and a final completion date. It is your responsibility to meet the obligations of the agreed-upon timeline. To receive continued school support for the project, you must show evidence of timely progress. If you repeatedly and substantively fail to meet agreed-upon timelines, you may be withdrawn from the project.

Project Assessment

A scoring guide will be applied to your final product. You should become very familiar with it and use it to assess your progress throughout the project. You, your mentor, and I will meet regularly to assess progress, revise plans, and provide feedback, based on the assessment rubric.

Please complete the profile, sign it, have your parent or guardian sign it, and return it to me. I look forward to working with you as we begin this project! Whenever you have questions, do not hesitate to contact me.

Sincerely,

Your Teacher

The TPSP was originally developed as a pilot targeting grades, 4, 8, and exit level. Most materials have been revised to address Prima Intermediate, Middle School, and High School/Exit grade levels, however, users may find occasional references to the pilot grades.



Letter to Parent/Guardians

Texas Performance Standards Project

PRIMARY GRADE LEVEL (K-2)

Sample Parent/Guardian Letter

Dear Parent/Guardian:

Your son/daughter has been selected to participate in the Texas Performance Standards Project! By participating in this project, he/she will have the opportunity to explore an area of academic interest in depth. Many students graduate from high school, and even college, without a professional experience of this type. For example, a student who is interested in science will have the opportunity to conduct a study comparable to that of a laboratory scientist. A student who would like to be a published author will focus on taking a piece of writing from conception to publication.

The program will give students a structure, but it will be up to them to identify an important question to explore in at least one of the following areas: English language arts and reading, mathematics, science, and social studies.

Projects

Students who are chosen to participate in this project may already be working on projects for another purpose. For example, a project may be developed to fulfill the requirement of an advanced measure of the Distinguished Achievement Program. Additionally, a project may be part of an Independent Study course or a class requirement. Each student and teacher should determine the best use(s) for his/her project. Whatever the ultimate use of the project, this section describes student projects that will be evaluated as part of this assessment system.

A project consists of the long-term development of a question or idea that is significant to professionals in the specified field of study. Grounded in the content of the Texas Essential Knowledge and Skills (TEKS), the project will develop an important content-area question or idea in depth and will not necessarily reflect broad content knowledge of the field. Additionally, the project will demonstrate the use of sophisticated and advanced research methods and the use of technology appropriate to the field of study. The project will result in learning that is demonstrated through products or performances appropriate to and comparable in quality to those of a professional who works in the field of study. A project consists of a product, abstract, process record, and presentation/question-and-answer session.

The selection of the format of the product must convey the knowledge and skills learned in the project. The **product** is the focus of the scoring process. This culmination of the student's comprehensive study must exhibit mastery of content and thinking skills. Developing the final product is the focus of the learning process. The final product may be in one of the following formats:

- A written product such as a formal paper, website, or literary work
- A performance such as an exhibit or theatrical production

Along with the product, the student will submit a process record that documents learning advancement. The process record may consist of, but is not limited to, an outline, log, journal, notes of mentor

The TPSP was originally developed as a pilot targeting grades, 4, 8, and exit level. Most materials have been revised to address Primary Intermediate, Middle School, and High School/Exit grade levels, however, users may find occasional references to the pilot grades.



Texas Performance Standards Project

PRIMARY GRADE LEVEL (K-2)

meetings, weekly progress reports, drafts of previous versions, and/or bibliography. The format of the process record should enable a reviewer to follow the student's learning throughout the project.

The student will summarize the project in a formal abstract.

The student will also make a public presentation, consisting of a brief explanation of the project and a question-and-answer session with the audience.

Support from the School

The student will be supported in a variety of ways during the course of this project.

- The educator responsible for guiding each student through the project is the teacher.
- A person with content expertise in the area of study of your child's project and who works closely on guiding the project will be the mentor.
- Other educators, such as counselors, library/media specialists, campus administrators, and district and regional gifted/talented coordinators, will help locate resources and provide other support as needed.

Timelines

The student, teacher, and mentor will establish interim timelines for the project and a final completion date. It is the student's responsibility to meet the obligations of the agreed-upon timeline. To receive continued school support for the project, students must show evidence of timely progress. If they repeatedly and substantively fail to meet agreed-upon timelines, the teacher, in consultation with the mentor, may withdraw students from the project.

Project Assessment

A scoring guide will be applied to the final product. You may wish to become familiar with it and help your son or daughter use it to assess his or her progress throughout the project. Along with the teacher and mentor, your son or daughter will regularly assess progress and revise plans, based on the scoring guide.

Parent/Guardian Roles

Because this project represents a significant amount of work on the part of your child, we ask that you be involved in the following ways.

- Help your child make a quality decision on a topic of study and a possible mentor.
- Check in with him or her frequently to see how the project is going and if extra encouragement
 may be needed to meet interim due dates.

Please sign the student profile in your child's manual to signify your approval of his/her participation in this project. I look forward to working with you and learning from you and your daughter or son as we begin this project! Whenever you have questions, do not hesitate to contact me.

Sincerely,

Project Teacher

The TPSP was originally developed as a pilot targeting grades, 4, 8, and exit level. Most materials have been revised to address Primary Intermediate, Middle School, and High School/Exit grade levels, however, users may find occasional references to the pilot grades.



Topic Submission and Approval

Texas Performance Standards Project

PRIMARY GRADE LEVEL (K-2)

Topic Submission and Approval Student name: _____ Discipline(s) encompassed by topic: ____ English language arts and reading ____ Mathematics ____ Science ____ Social studies ____ Other Topic or question to be explored: Reasons for selecting this topic: Resources (facilities, people, literature, software) I will need to develop proposal: Student Signature: ______ Date _____ ____ Approved _____ Not approved Teacher Signature: ______ Date: _____

The TPSP was originally developed as a pilot targeting grades, 4, 8, and exit level. Most materials have been revised to address Primary, Intermediate, Middle School, and High School/Exit grade levels, however, users may find occasional references to the pilot grades.



Research Plan/Proposal Completion Job Aide

- 1. Access the form from the TPSP Guide or the TPSP Webpage.
- 2. Schedule a meeting time with your student to go over the document and fill out top section as much as possible before meeting:

	Orielanda Na		
	Originator's Name:	School:	ta anno as
	Teacher's Name:	Compan	y/Affiliation:
	Area of Study:		
	Scope of Proposed Work:		
	General areas of study that area closely r	elated to your topic (che	eck all that apply):
		Science	
	Social studies	Art	Business/accounting
	Mathamatica	B. 4	
	Mathematics	Music	
Reaso	Personal/social development ing by having student complete ns for selecting this topic:	Other	r selecting section:
J	Personal/social development ing by having student complete	Other	
Reaso 1. 2. 3.	Personal/social development ing by having student complete	other	r selecting section:
Reaso 1. 2. 3.	Personal/social development ing by having student complete ns for selecting this topic:	the Reasons fo	er selecting section: es section: odicals, journals, etc.), technology
Reaso 1. 2. 3.	Personal/social development ing by having student complete ins for selecting this topic: with student, identify and complete Resources: The following facilities (librari (computers, Internet, software), and/or p	the Reasons fo	er selecting section: es section: odicals, journals, etc.), technology
Reaso 1. 2. 3.	Personal/social development ing by having student complete ns for selecting this topic: ith student, identify and complete Resources: The following facilities (librari (computers, Internet, software), and/or p investigation at this time.	the Reasons fo	er selecting section: es section: odicals, journals, etc.), technology
Reaso 1. 2. 3.	Personal/social development ing by having student complete ins for selecting this topic: with student, identify and complete Resources: The following facilities (librari (computers, Internet, software), and/or proving investigation at this time. 1.	the Reasons fo	er selecting section: es section: odicals, journals, etc.), technology

F			
	acilitate a discussion with stuc complete their project and any		
		ve in order to fully investigate my topic (for cicular library, develop a specialized vocabu	
	Interest/commitment	study? Check any that may apply. Age restrictions Cost Parental approval Time lii Transportation	mits
	Have student and teacher sign of be added:	completed form, then send	d home for parent signature
	Student Signature	Teacher Signature	Parent Signature

Research Plan/Proposal

Texas Performance Standards Project

PRIMARY GRADE LEVEL (K-2)

Research Plan/Pro	posal	
Originator's Name:	!	School:
Teacher's Name:		Company/Affiliation:
Area of Study:		
Scope of Proposed Work		
General areas of study ti	nat area closely related to your to	opic (check all that apply):
Language arts	Science	Computer science
Social studies	Art	Business/accounting
Mathematics	Music	
Personal/social dev	elopment Other	
Reasons for selecting thi	s topic:	
1.		
2.		
3.		
	ftware), and/or people (teacher,	ure (periodicals, journals, etc.), technology others) will be the principal resources for my
1.		
2.		
3.		
4.		
		nvestigate my topic (for example, a new lop a specialized vocabulary, learn CAD):
Which of the following n	nay limit this study? Check any th	nat may apply.
Available resources		
Interest/commitme		
Complexity	Transportation	
Student Signature	Teacher Signature	Parent Signature
Recommendation:	Broaden/narrow topic	Change the emphasis
	Switch to a related topic	Select a different topic
The TPSP was originally developed	d as a pilot targeting grades. 4. 8. and evit lev	rel. Most materials have been revised to address Primary,
		may find occasional references to the pilot grades.

Copyright © 2006–2012 Texas Education Agency

Courtesy of Northside ISD Gifted/Talented Program



Project Due Dates for Students

Major Tasks	Target Date	Completion Date
Complete Student Profile		
Select topic		
Identify mentor (if applicable)		
Submit proposal		
Identify and obtain resources necessary for project completion		
Schedule and participate in Periodic Progress Check #1		
Schedule and participate in Periodic Progress Check #2		
Schedule and participate in Periodic Progress Check #3		
Schedule and participate in Periodic Progress Check #4		
Complete Request to Schedule Judging		
Issue invitations to audience for public presentation		
Submit all written products for scoring		
Prepare a program for the audience		
Conduct public presentation and get feedback from audience		
Include self-assessment of presentation in your reflective journal		

The TPSP was originally developed as a pilot targeting grades, 4, 8, and exit level. Most materials have been revised to address Primary, Intermediate, Middle School, and High School/Exit grade levels, however, users may find occasional references to the pilot grades.

Copyright © 2006-2012 Texas Education Agency

Product Proposal

Texas Performance Standards Project

PRIMARY GRADE LEVEL (K-2)

Product Proposal

Brainstorm your final product with your teacher and your family and then answer the questions below. Your proposal is not binding; however, be as accurate as possible at this time. **Write the timeline on the back.**

Describe your product in detail. Use the back of this page for more space.

With whom do you plan to share your product at the end of this investigation, and who will evaluate your work?

Reason 1. 2.	s you selected this product:		
12345678910.	The costs of materials are v	on to the real world. em. earch resources. e it within the time limits. of an audience. erials necessary to complete it. within your budget. search and exhibits the suitable le	evel of difficulty for a nine-month
1. 2. 3. 4.	the materials you need to constitute the materials are needed to constitute the needed to c	5. 6. 7. 8.	
Student	t Signature	Parent Signature	Teacher Signature

The TPSP was originally developed as a pilot targeting grades, 4, 8, and exit level. Most materials have been revised to address Primary, Intermediate, Middle School, and High School/Exit grade levels, however, users may find occasional references to the pilot grades.



Copyright © 2006–2012 Texas Education Agency

Courtesy of Northside ISD Gifted/Talented Program

Primary Grade Level TPSP Assessment Rubric Overview



The Primary Grade Level TPSP Assessment Rubric is divided into two sections: 1) Developing and Implementing a Research Plan: The Research Process and 2) Presentation of Learning: Product and Communication. Students and teachers should use the Primary Grade Level TPSP Assessment Rubric to guide the overall development of the project, the ongoing formative assessments, and the summative assessment.

The TPSP was originally developed as a pilot targeting grades, 4, 8, and exit level. Most materials have been revised to address Primary, Intermediate, Middle School, and High School/Exit grade levels, however, users may find occasional references to the pilot grades.

@2011 Texas Education Agency, All Rights Reserved 2011

PRIMARY GRADE LEVEL SCORING SCALE

CATEGORY	Expert	Practitioner	Apprentice	Novice
I. DEVELOPING AN	D IMPLEMENTING A	RESEARCH PLAN		
A. Development of Questions	Develops, refines and clarifies sophisticated, open-ended questions about a topic that involves the student and the world around him	Develops open-ended, clear questions about a topic that involves the student and the world around him	Develops factual questions about the topic	Develops unfocused questions about the topic
B. Sources of Information	Uses a variety of relevant resources in various formats that span multiple perspectives and deal with advanced content to address the research question(s)	Uses a variety of relevant resources in various formats to address research question(s)	Uses a few relevant resources in one or two formats to address the research questions(s)	Uses few relevant resources to address the research question(s)/topic
C. Collection of Data	Uses the tools and techniques of the discipline to gather and record data and to answer research question(s) from multiple perspectives	Uses a variety of tools and techniques to gather and record data and to answer research question(s)	Gathers and records information that relates to the research question(s)	Gathers and records information about the research question(s)/topic
D. Analysis and Interpretation of Data	Makes connections across time, locations, cultures, and disciplines while applying critical thinking skills to organize and use information	Makes connections while applying critical thinking skills to organize and use information	Organizes and records factual data related to the topic	Records factual data related to the topic

PRIMARY GRADE LEVEL SCORING SCALE

CATEGORY	Expert	Practitioner	Apprentice	Novice
II. PRESENTATION	II. PRESENTATION OF LEARNING			
A. Product	Creates a product that includes the purpose of the research and thorough data analysis supported by relevant details using one or more formats appropriate for the discipline	Creates a product that includes the purpose of the research and a data analysis supported by relevant details	Creates a product that reflects the purpose of the research with inconsistent data analysis	Creates a product that inconsistently shows evidence of student planning, reasoning, and/ or data analysis
B. Communication	Uses the language of the discipline to convey learning and relate it to everyday situations while addressing an audience	Uses a variety of language to convey the observations and understandings of the topic	Conveys facts and findings	Conveys facts and findings in an inconsistent manner



Periodic Progress Check

Texas Performance Standards Project

PRIMARY GRADE LEVEL (K-2)

Periodic Progress Check	
Student Name:	Date of meeting:
In attendance:	
What have you accomplished since the last progress check?	
2. Review the assessment rubric. Which descriptions best descri	be your project to date? Why?
3. What strengths were noted in this meeting?	
4. What areas were targeted for improvement?	
5. What are your next steps?	
Do you need any special assistance to accomplish those steps	? If so, what kind and from whom?
Other notes:	
Participant signatures:	
Student Teacher	-

The TPSP was originally developed as a pilot targeting grades, 4, 8, and exit level. Most materials have been revised to address Primary, Intermediate, Middle School, and High School/Exit grade levels, however, users may find occasional references to the pilot grades.



Copyright © 2006–2012 Texas Education Agency

Weekly Planner

Texas Performance Standards Project

PRIMARY GRADE LEVEL (K-2)

Weekly Planner		
Date:		
Week's Goal(s): (Make sure you complete these goals this week.)		
Monday:	(To be completed the week after you set t above.)	he goals written
	Which of the goals written you accomplish?	above did
Tuesday:		
Wednesday:		
	2. If you did not accomplish a	ll of your
Thursday:	goals, what prevented you fro	
Friday:		

The TPSP was originally developed as a pilot targeting grades, 4, 8, and exit level. Most materials have been revised to address Primary, Intermediate, Middle School, and High School/Exit grade levels, however, users may find occasional references to the pilot grades.



Primary Resource Process Sheet

Texas Performance Standards Project

PRIMARY GRADE LEVEL (K-2)

Date submitted:
ok, memoir, letters, speech, photograph, audio or video
(parent, teacher)
rce:
bout this primary resource:
to research Id/or further courses to study discuss with my teacher velopment eeches

Copyright © 2006–2012 Texas Education Agency

Courtesy of Northside ISD Gifted/Talented Program



The TPSP was originally developed as a pilot targeting grades, 4, 8, and exit level. Most materials have been revised to address Primary, Intermediate, Middle School, and High School/Exit grade levels, however, users may find occasional references to the pilot grades.

Secondary Resource Process Sheet

Texas Performance Standards Project

Sec	condary Resource Process Sheet		
Stu	dent name:	Date submitted:	
_	e of resource: (check one) BookPamphlet/Brochure MagazineTV CBT (computer-based training) MovieOther:	Bibliographical information: Author(s): Title: Year: Pages: Publisher: Internet address:	
Sı	ummary of resource:		
	uestion(s) I want to ask my toacher about this re	or our course	
"	uestion(s) I want to ask my teacher about this re	esource:	
Re	solution of these questions—Did you discuss thi	s with your teacher?	
Eva	luation: Why is this source important to your st	udy? Check all that apply.	
	Led me to other key areas in my topic to research		
	Will be helpful in choosing colleges and/or furth		
	Focused me on an area that I want to discuss wi	•	
	Will be used as a basis for product development		
	Will be a topic of one of my future speeches		
	Other:		

Copyright © 2006-2012 Texas Education Agency

Courtesy of Northside ISD Gifted/Talented Program



Grades 3-5 Documentation

Click on the document name to go this page in this manual.

Document Name	Description of Use
Student Profile and Participation Agreement	Use this form to collect basic student information and to document student and parent agreement.
Letter to Students	Use this letter to outline an overview of TPSP, detail the support students can expect, timelines, and assessment information.
Letter to Parents/Guardians	Use this letter to outline an overview of TPSP, detail the school supports for the student, timelines, assessment information, and the parent/guardian role in the project.
Topic Submission and Approval	Use this form for students to identify their chosen project, provide justification for their choices, and identify supports.
Research Plan/Proposal	Use this form to facilitate the creation of a research plan and identify potential resources for students. *Job Aide included*
Project Due Dates for Students	Use this form to establish and document dates for project milestones and completion.
Product Proposal	Use this form to facilitate the creation of a plan to identify and create a product.
Intermediate TPSP Assessment Rubric	Use this rubric to evaluate student performance on their selected task.
Periodic Progress Check	Use this form to document student progress at previously identified dates.
Weekly Planner	Students can use this form to identify daily and weekly goals related to their project.
Primary Resource Process Sheet	Students can use this form to document their learning from a primary resource.
Secondary Resource Process Sheet	Students can use this form to document their learning from a secondary resource.

Student Profile and Participation Agreement

Texas Performance Standards Project

INTERMEDIATE GRADE LEVEL (3-5)

Student Profile and Participation Agreement	
Name:	
School: Grade:	
Home Address:	
City: Zip Code:	
Student I.D. Number:	
Ethnicity (Circle one): African American Hispanic White	Other
Gender (Circle one): Male Female	
Course enrolled in as a participant:	
For students: I am aware of the requirements for the Texas Performance Star participation. I understand that written materials I submit will a copies of everything submitted. I also understand that my projectory effort will be made to disguise my identity.	not be returned to me, so I should keep
Student signature: Date:	
For parents/guardians: I am aware of the requirements for the Texas Performance Stal participation. I understand that written materials my child subr should keep copies of everything submitted. I also understand future training; if so, every effort will be made to disguise his/h	nits will not be returned, so he/she that my child's project may be used for
Parent/Guardian signature: Da	te:
Printed name:	
Please return to your teacher.	

Copyright © 2006–2012 Texas Education Agency

The TPSP was originally developed as a pilot targeting grades, 4, 8, and exit level. Most materials have been revised to address Primary, Intermediate, Middle School, and High School/Exit grade levels, however, users may find occasional references to the pilot grades.

Sample Student Letter

Dear Student:

Thank you for participating in the Texas Performance Standards Project! You will have the opportunity to explore one of your areas of interest in depth. If you are interested in science, you will conduct studies much as a laboratory scientist would do. If you would like to be a published poet, you might like to focus on taking a poem from conception to publication. Many students graduate from high school, and even college, without these valuable experiences.

You will be given a structure for your participation, but it will be up to you to identify an important question that is of interest to you to explore. Your project should reflect professional quality work in at least one of the following areas: English language arts and reading, mathematics, science, and/or social studies.

Projects

A project consists of the long-term development of a question or idea that is significant to professionals in the specified field of study. Grounded in the content of the Texas Essential Knowledge and Skills (TEKS), the project will develop an important content-area question or idea in depth and will not necessarily reflect broad content knowledge of the field. Additionally, the project will demonstrate the use of sophisticated and advanced research methods and the use of technology appropriate to the field of study. The project will result in learning that is demonstrated through products or performances appropriate to and comparable in quality to those of a professional who works in the field of study. A project consists of a product, abstract, process record, and presentation/question-and-answer session.

The selection of the format of the product must convey the knowledge and skills learned in the project. The **product** is the focus of the scoring process. This culmination of your comprehensive study must exhibit mastery of content and thinking skills. Developing the final product is the focus of your learning process. The final product may be in one of the following formats:

- A written product such as a formal paper, website, or literary work
- A performance such as an exhibit or theatrical production

Along with the product, you will submit a process record that documents your learning advancement. The process record may consist of, but is not limited to, an outline, log, journal, notes of mentor meetings, weekly progress reports, drafts of previous versions, and/or bibliography. The format of the process record should enable a reviewer to follow your learning throughout the project.

You will summarize the project in a formal abstract.

You will also make a public presentation, consisting of a brief explanation of the project and a questionand-answer session with the audience. I may have additional requirements.

The TPSP was originally developed as a pilot targeting grades, 4, 8, and exit level. Most materials have been revised to address Primary Intermediate, Middle School, and High School/Exit grade levels, however, users may find occasional references to the pilot grades.



Copyright © 2006–2012 Texas Education Agency

INTERMEDIATE GRADE LEVEL (3-5)

Though page and time limits are not specified, the length of the product, abstract, process record, and public presentation should be sufficient to convey the information without being superfluous and thorough enough to communicate your message.

Support

You will be supported in a variety of ways during the course of this project.

- The educator responsible for guiding you through the project is your teacher.
- A person with content expertise in your area of study and who works closely with you on the project will be your mentor.
- Other educators, such as counselors, library/media specialists, campus administrators, and district
 and regional gifted/talented coordinators, will help you locate resources and provide additional
 support as needed.

Timelines

You, your mentor, and I will establish interim timelines for the project and a final completion date. It is your responsibility to meet the obligations of the agreed-upon timeline. To receive continued school support for the project, you must show evidence of timely progress. If you repeatedly and substantively fail to meet agreed-upon timelines, you may be withdrawn from the project.

Project Assessment

A scoring guide will be applied to your final product. You should become very familiar with it and use it to assess your progress throughout the project. You, your mentor, and I will meet regularly to assess progress, revise plans, and provide feedback, based on the assessment rubric.

Please complete the profile, sign it, have your parent or guardian sign it, and return it to me. I look forward to working with you as we begin this project! Whenever you have questions, do not hesitate to contact me.

Sincerely,

Your Teacher

The TPSP was originally developed as a pilot targeting grades, 4, 8, and exit level. Most materials have been revised to address Primary Intermediate, Middle School, and High School/Exit grade levels, however, users may find occasional references to the pilot grades.



Letter to Parent/Guardian

Texas Performance Standards Project

INTERMEDIATE GRADE LEVEL (3-5)

Sample Parent/Guardian Letter

Dear Parent/Guardian:

Your son/daughter has been selected to participate in the Texas Performance Standards Project! By participating in this project, he/she will have the opportunity to explore an area of academic interest in depth. Many students graduate from high school, and even college, without a professional experience of this type. For example, a student who is interested in science will have the opportunity to conduct a study comparable to that of a laboratory scientist. A student who would like to be a published author will focus on taking a piece of writing from conception to publication.

The program will give students a structure, but it will be up to them to identify an important question to explore in at least one of the following areas: English language arts and reading, mathematics, science, and social studies.

Projects

Students who are chosen to participate in this project may already be working on projects for another purpose. For example, a project may be developed to fulfill the requirement of an advanced measure of the Distinguished Achievement Program. Additionally, a project may be part of an Independent Study course or a class requirement. Each student and teacher should determine the best use(s) for his/her project. Whatever the ultimate use of the project, this section describes student projects that will be evaluated as part of this assessment system.

A project consists of the long-term development of a question or idea that is significant to professionals in the specified field of study. Grounded in the content of the Texas Essential Knowledge and Skills (TEKS), the project will develop an important content-area question or idea in depth and will not necessarily reflect broad content knowledge of the field. Additionally, the project will demonstrate the use of sophisticated and advanced research methods and the use of technology appropriate to the field of study. The project will result in learning that is demonstrated through products or performances appropriate to and comparable in quality to those of a professional who works in the field of study. A project consists of a product, abstract, process record, and presentation/question-and-answer session.

The selection of the format of the product must convey the knowledge and skills learned in the project. The **product** is the focus of the scoring process. This culmination of the student's comprehensive study must exhibit mastery of content and thinking skills. Developing the final product is the focus of the learning process. The final product may be in one of the following formats:

- A written product such as a formal paper, website, or literary work
- A performance such as an exhibit or theatrical production

Along with the product, the student will submit a process record that documents learning advancement. The process record may consist of, but is not limited to, an outline, log, journal, notes of mentor

The TPSP was originally developed as a pilot targeting grades, 4, 8, and exit level. Most materials have been revised to address Primary Intermediate, Middle School, and High School/Exit grade levels, however, users may find occasional references to the pilot grades.



Copyright © 2006-2012 Texas Education Agency

meetings, weekly progress reports, drafts of previous versions, and/or bibliography. The format of the process record should enable a reviewer to follow the student's learning throughout the project.

The student will summarize the project in a formal abstract.

The student will also make a **public presentation**, consisting of a brief explanation of the project and a **question-and-answer session** with the audience.

Support from the School

The student will be supported in a variety of ways during the course of this project.

- The educator responsible for guiding each student through the project is the teacher.
- A person with content expertise in the area of study of your child's project and who works closely on guiding the project will be the mentor.
- Other educators, such as counselors, library/media specialists, campus administrators, and district and regional gifted/talented coordinators, will help locate resources and provide other support as needed.

Timelines

The student, teacher, and mentor will establish interim timelines for the project and a final completion date. It is the student's responsibility to meet the obligations of the agreed-upon timeline. To receive continued school support for the project, students must show evidence of timely progress. If they repeatedly and substantively fail to meet agreed-upon timelines, the teacher, in consultation with the mentor, may withdraw students from the project.

Project Assessment

A scoring guide will be applied to the final product. You may wish to become familiar with it and help your son or daughter use it to assess his or her progress throughout the project. Along with the teacher and mentor, your son or daughter will regularly assess progress and revise plans, based on the scoring guide.

Parent/Guardian Roles

Because this project represents a significant amount of work on the part of your child, we ask that you be involved in the following ways.

- Help your child make a quality decision on a topic of study and a possible mentor.
- Check in with him or her frequently to see how the project is going and if extra encouragement may be needed to meet interim due dates.

Please sign the student profile in your child's manual to signify your approval of his/her participation in this project. I look forward to working with you and learning from you and your daughter or son as we begin this project! Whenever you have questions, do not hesitate to contact me.

Sincerely,

Project Teacher

The TPSP was originally developed as a pilot targeting grades, 4, 8, and exit level. Most materials have been revised to address Primary Intermediate, Middle School, and High School/Exit grade levels, however, users may find occasional references to the pilot grades.



Copyright © 2006-2012 Texas Education Agency

Topic Submission and Approval

Texas Performance Standards Project

INTERMEDIATE GRADE LEVEL (3-5)

Topic Submission and Approval
Student name:
Discipline(s) encompassed by topic:
English language arts and reading
Mathematics
Science
Social studies
Other
Topic or question to be explored:
Reasons for selecting this topic:
Resources (facilities, people, literature, software) I will need to develop proposal:
Student Signature: Date
Approved Not approved
Teacher Signature: Date:

The TPSP was originally developed as a pilot targeting grades, 4, 8, and exit level. Most materials have been revised to address Primary, Intermediate, Middle School, and High School/Exit grade levels, however, users may find occasional references to the pilot grades.

Copyright © 2006–2012 Texas Education Agency

Research Plan/Proposal Completion Job Aide

- 1. Access the form from the TPSP Guide or the TPSP Webpage.
- 2. Schedule a meeting time with your student to go over the document and fill out top section as much as possible before meeting:

	Originator's Name:	School:
	Teacher's Name:	Company/Affiliation:
	Area of Study:	33
	Scope of Proposed Work:	
	-	sely related to your topic (check all that apply):
	Language arts	Science Computer science
	Social studies Mathematics	Art Business/accounting Music
3. Beg	Personal/social development gin meeting by having student comple Reasons for selecting this topic:	Other
3. Beg	Personal/social development gin meeting by having student comple	Other
	Personal/social development gin meeting by having student comple Reasons for selecting this topic: 1. 2.	Otherete the Reasons for selecting section:
	Personal/social development gin meeting by having student comple Reasons for selecting this topic: 1. 2. 3. gether with student, identify and com Resources: The following facilities (II	ete the Reasons for selecting section: uplete the Resources section: braries, etc.), literature (periodicals, journals, etc.), technology
	Personal/social development gin meeting by having student comple Reasons for selecting this topic: 1. 2. 3. gether with student, identify and com Resources: The following facilities (II (computers, Internet, software), and	ete the Reasons for selecting section:
	Personal/social development gin meeting by having student comple Reasons for selecting this topic: 1. 2. 3. gether with student, identify and com Resources: The following facilities (II (computers, Internet, software), and investigation at this time.	ete the Reasons for selecting section: uplete the Resources section: braries, etc.), literature (periodicals, journals, etc.), technology
	Personal/social development gin meeting by having student complete Reasons for selecting this topic: 1. 2. 3. gether with student, identify and com Resources: The following facilities (II (computers, Internet, software), and investigation at this time. 1.	ete the Reasons for selecting section: uplete the Resources section: braries, etc.), literature (periodicals, journals, etc.), technology

		ussion with s project and a		-	_	e/skills necessary to ject:	
1		id/or skills I must im guage, how to use a					
-	Available Interest/	following may limit resources commitment ity		rictions I approval		s	
Have stu		nd teacher si	gn comple	ted form, t	hen send h	ome for parent signa	ature
		Student Signature		Teacher Signa	ture	– Parent Signature	

Research Plan/Proposal

Texas Performance Standards Project

INTERMEDIATE GRADE LEVEL (3-5)

Research Plan/Proposal			
Originator's Name:	School:		
Teacher's Name:	Compan	y/Affiliation:	
Area of Study:	•		
Scope of Proposed Work:			
Consent areas of study that area place	coluredated to very tenic /ch	and all that applied	
General areas of study that area clo Language arts	Science Science	Computer science	
Social studies	Art	Business/accounting	
Mathematics	Music		
Personal/social development	Other		
Reasons for selecting this topic:			
1.			
2.			
3.			
investigation at this time. 1. 2. 3. 4.	d/or people (teacher, others)	will be the principal resources for my	
Knowledge and/or skills I must impr computer language, how to use a pa			
1.	articular library, develop a sp	ecialized vocabulary, learn CAD).	
2.			
Which of the following may limit thi Available resources Interest/commitment Complexity	is study? Check any that may Age restrictions Parental approval Transportation	apply Cost Time limits	
Student Signature	Teacher Signature	Parent Signature	
	en/narrow topic n to a related topic	Change the emphasis Select a different topic	
The TPSP was originally developed as a pilot targe Intermediate, Middle School, and High School/Exi			120
Copyright © 2006–2012 Texas Education Agency	Courte	sy of Northside ISD Gifted/Talented Program	11

56

Project Due Dates for Students

Texas Performance Standards Project

INTERMEDIATE GRADE LEVEL (3-5)

Project Due Dates for Students

Major Tasks	Target Date	Completion Date
Complete Student Profile		
Select topic		
Identify mentor (if applicable)		
Submit proposal		
Identify and obtain resources necessary for project completion		
Schedule and participate in Periodic Progress Check #1		
Schedule and participate in Periodic Progress Check #2		
Schedule and participate in Periodic Progress Check #3		
Schedule and participate in Periodic Progress Check #4		
Complete Request to Schedule Judging		
Issue invitations to audience for public presentation		
Submit all written products for scoring		
Prepare a program for the audience		
Conduct public presentation and get feedback from audience		
Include self-assessment of presentation in your reflective journal		

The TPSP was originally developed as a pilot targeting grades, 4, 8, and exit level. Most materials have been revised to address Primary, Intermediate, Middle School, and High School/Exit grade levels, however, users may find occasional references to the pilot grades.



Copyright © 2006–2012 Texas Education Agency

Product Proposal

Texas Performance Standards Project

Product Proposal

Brainstorm your final product with your teacher and your family and then answer the questions below. Your proposal is not binding; however, be as accurate as possible at this time. Write the timeline on the back.

Describe your product in detail. Use the back of this page for more space.

With whom do you plan to share y your work?	our product at the end of this inve	stigation, and who will evaluate
Reasons you selected this product 1. 2.		
Complete the following checklist a 1. Your product has applicat 2. Your project solves a prot 3. It provides new informati 4. It reflects a diversity of re 5. You will be able to comple 6. It provides a useful tool. 7. It appeals to the interests 8. You have access to the m 9. The costs of materials are 10. It reflects complexity of r study. 11. It has a concrete format. 12. Your product idea is crea	tion to the real world. blem. on. search resources. ete it within the time limits. of an audience. aterials necessary to complete it. within your budget. esearch and exhibits the suitable le	evel of difficulty for a nine-month
List all the materials you need to c 1. 2. 3. 4. Total estimated cost of product: _	5. 6. 7. 8.	
Student Signature	Parent Signature	Teacher Signature

The TPSP was originally developed as a pilot targeting grades, 4, 8, and exit level. Most materials have been revised to address Primary, Intermediate, Middle School, and High School/Exit grade levels, however, users may find occasional references to the pilot grades.

Copyright © 2006–2012 Texas Education Agency

Courtesy of Northside ISD Gifted/Talented Program

Intermediate TPSP Assessment Rubric Overview



The Intermediate TPSP Assessment Rubric is divided into two sections: 1) Developing and Implementing a Research Plan: The Research Process and 2) Presentation of Learning: Product and Communication. Students and teachers should use the Intermediate TPSP Assessment Rubric to guide the overall development of the project, the ongoing formative assessments, and the summative assessment.

The TPSP was originally developed as a pilot targeting grades, 4, 8, and exit level. Most materials have been revised to address Primary, Intermediate, Middle School, and High School/Exit grade levels, however, users may find occasional references to the pilot grades.

©2011 Texas Education Agency, All Rights Reserved 2011

INTERMEDIATE ASSESSMENT RUBRIC

CATEGORY	Expert*	Practitioner	Apprentice	Novice	
I. DEVELOPING	I. DEVELOPING AND IMPLEMENTING A RESEARCH PLAN: RESEARCH PROCESS				
A. Development of Questions	Develops, refines, and clarifies provocative, openended questions about topic/problem(s), such that knowledge/skills of discipline can be extended to variety of new contexts	Develops, refines, and clarifies relevant, open-ended questions about topic/problem(s), such that knowledge/skills of discipline can be applied to understanding the world around him/her	Develops, refines, and clarifies general, open-ended questions about topic/problem(s), such that knowledge/skills of discipline can be related to personal experiences encountered in everyday life	Fails to ask original, focused questions about topics or problem(s), such that few connections between knowledge/skills of discipline and everyday life are made	
B. Research Methodology	Follows discipline-based research plan or model, and demonstrates understanding of how professional or practitioner in discipline would work	Follows discipline-based research plan or model	Attempts to follow discipline- based research plan or model	Inconsistently follows discipline based research plan or model	
C. Sources of Information	Uses advanced processes to access full range of relevant sources in various formats	Uses standard processes to access full range of relevant sources in various formats	Uses basic processes to access some sources in limited formats	Inconsistently or inadequately accesses relevant data	

*Relative to grade level TEKS



INTERMEDIATE ASSESSMENT RUBRIC

CATEGORY	Expert*	Practitioner	Apprentice	Novice
D. Collection of Data	Selects discipline-specific tools/techniques to gather, record, organize, and document data	Uses limited number of discipline-specific tools/ techniques to gather, record, organize, and document data	Uses generic research tools/ techniques to gather, record, organize, and document data without creating awareness of available tools/techniques	Inconsistently or inadequately uses research tools/techniques to gather, record, organize, and document data, frequently missing pertinent data
E. Analysis and Interpretation of Data	Uses advanced processes to mine data for connections across time, location, cultures, and disciplines; evaluate the relevance, reliability, and validity of information; and grapple with ambiguous or conflicting data	Uses standard processes to examine data for some connections across time, location, cultures, and disciplines and is receptive to ambiguous or conflicting data	Uses basic processes to analyze data for a few connections across time, location, cultures, and disciplines and is confused when faced with ambiguous or conflicting data	Inconsistently or inadequately analyzes data and/or often demonstrates misunderstanding or misconceptions about content
F. Multiple Perspectives	Demonstrates an acceptance of others' rights to their perspectives; and may reevaluate his/her viewpoint in light of others' thinking	Demonstrates an acceptance of others' rights to their perspectives while maintaining his/her viewpoint	Minimally considers others' perspectives in relation to his/her viewpoint	Considers a situation from only one viewpoint

*Relative to grade level TEKS



INTERMEDIATE ASSESSMENT RUBRIC

CATEGORY	Expert*	Practitioner	Apprentice	Novice	
II. PRESENTATION OF LEARNING: PRODUCT AND COMMUNICATION					
A. Organization	Develops organized, sound product that evidences planning, reasoning, clarity of expression, and support of assertions with relevant details	Develops generally organized, basically sound product that evidences planning, reasoning, clarity of expression, and support of assertions with relevant details	Develops partially organized product that evidences some planning, but may lack consistent reasoning, clarity of expression, and support of assertions with relevant details	Develops product that lacks organization and evidences little planning, reasoning, clarity of expression, and/ or support of assertions with relevant details	
B. Depth of Understanding	Notes several significant connections, patterns, and trends when presented with new information; identifies relationships among them; and displays well-beyondgrade-level understanding of underlying themes/principles of discipline	Notes some connections, patterns, and trends when presented with new information; identifies at least one relationship among them, and displays on or beyond grade level understanding of underlying themes/principles of discipline	Notes a few minor or misidentified connections, patterns, and trends when presented with new information, and displays minimal grade level understanding of underlying themes/principles of discipline	Misses connections, patterns, and trends when presented with new information, and displays below grade level understanding of underlying themes/principles of discipline	
C. Impact	Extends knowledge/skills of discipline to understand variety of new contexts; and generates unique, plausible solutions to answer questions or solve problems	Applies knowledge/skills of discipline to understand world around him/her; and generates creative, workable solutions to answer questions and solve problems	Relates knowledge/skills of discipline to personal experiences in everyday life; and generates routine, workable solutions to answer questions and solve problems	Makes few connections between knowledge/skills of discipline and everyday life; and generates unworkable or implausible solutions to answer questions and solve problems	

^{*}Relative to grade level TEKS



INTERMEDIATE ASSESSMENT RUBRIC

CATEGORY	Expert*	Practitioner	Apprentice	Novice
D. Delivery	Uses highly effective communication techniques, including data to support assertions; clear, pertinent examples; and easy-to-follow reasoning	Uses effective communication techniques, including data to support some assertions; pertinent examples; and generally easy-to-follow reasoning	Generally uses clear communication techniques, though inclusive or irrelevant data supports some assertions; connections may be unclear; and reasoning has gaps	Uses communication techniques that prevent audience/reader/reviewer from following thinking, reasoning, and/or logic, and/or inconsistently supports assertions with data
E. Vocabulary of Disciplinarian	Uses vocabulary of discipline and communicates growing awareness of relationship between discipline and self	Uses some vocabulary of discipline and communicates beginning awareness of relationship between discipline and self	Infrequently uses vocabulary of discipline and does not perceive obvious links between discipline and self when looking for relationship	Misuses or ignores vocabulary of discipline and does not communicate a relationship between the discipline and self

*Relative to grade level TEKS



INTERMEDIATE ASSESSMENT DOCUMENTATION

Student Name:

Students and teachers should use the rubric to guide the overall development of the project as well as summative assessment. Ongoing formative assessment will provide the student with consistent feedback necessary to achieve the state goal for developing advanced level products and/or performances.

Developing and Implementing a Research Plan: Research Process					
	Assessment 1	Assessment 2	Assessment 3		
Highlights					
Recommendations					
Additional Comments			70.03.0007.0007.0007		

Note: Make additional copies of documentation page to meet ongoing assessment needs of student.



INTERMEDIATE ASSESSMENT DOCUMENTATION

Student Name:

Students and teachers should use the rubric to guide the overall development of the project as well as summative assessment. Ongoing formative assessment will provide the student with consistent feedback necessary to achieve the state goal for developing advanced level products and/or performances.

Presentation of Learning: Product and Communication							
	Assessment 1	Assessment 2	Assessment 3				
Highlights							
Recommendations							
Additional Comments			10.00 FARMANANA				

Note: Make additional copies of documentation page to meet ongoing assessment needs of student.



Weekly Planner

Texas Performance Standards Project

INTERMEDIATE GRADE LEVEL (3-5)

Weekly Planner					
Date:					
Week's Goal(s): (Make sure you complete t	these goals this week.)				
Monday:	(To be completed the week after you set the goals written above.) 1. Which of the goals written above did you accomplish?				
Tuesday:					
Wednesday:					
Thursday:	2. If you did not accomplish all of your goals, what prevented you from this?				
Friday:					

The TPSP was originally developed as a pilot targeting grades, 4, 8, and exit level. Most materials have been revised to address Primary, Intermediate, Middle School, and High School/Exit grade levels, however, users may find occasional references to the pilot grades.



Copyright © 2006-2012 Texas Education Agency

Courtesy of Judy Hooper, Northside ISD

Periodic Progress Check

Texas Performance Standards Project

INTERMEDIATE GRADE LEVEL (3-5)

Periodic Progress Check	
Student Name:	Date of meeting:
In attendance:	
1. What have you accomplished since	the last progress check?
Review the assessment rubric. Which	ch descriptions best describe your project to date? Why?
2 What attacks were and in this	
3. What strengths were noted in this r	meetingr
What areas were targeted for impro	ovement?
5. What are your next steps?	
6. Do you need any special assistance	to accomplish those steps? If so, what kind and from whom?
Otherse	
Other notes:	
Participant signatures:	
Student	Teacher
	g grades, 4, 8, and exit level. Most materials have been revised to address Primary, ade levels, however, users may find occasional references to the pilot grades.

Copyright © 2006–2012 Texas Education Agency

Primary Resource Process Sheet

Texas Performance Standards Project

INTERMEDIATE GRADE LEVEL (3-5)

Primary Resource Process Sheet					
Student name: Subject of Primary Resource:	Date submitted:				
Type of Primary Resource (e.g., interview, book, memoir, letters, speech, photograph, audio or video recordings, public opinion poll):					
Verifying signature:	(parent, teacher)				
Question(s) I want to ask my teacher about this pr	rimary resource:				
Evaluation: Why is this source important to your solution: Improved my knowledge base Led me to other key areas in my topic to research Will be helpful in choosing colleges and/or further Focused me on an area that I want to discuss with Will be used as a basis for product development Will be a topic of one of my future speeches Other	r courses to study				

The TPSP was originally developed as a pilot targeting grades, 4, 8, and exit level. Most materials have been revised to address Primary, Intermediate, Middle School, and High School/Exit grade levels, however, users may find occasional references to the pilot grades.

Copyright © 2006-2012 Texas Education Agency

Courtesy of Northside ISD Gifted/Talented Program

Secondary Resource Process Sheet

Texas Performance Standards Project

INTERMEDIATE GRADE LEVEL (3-5)

Sec	condary Resource Process Sheet		
Student name:		Date submitted:	
=	e of resource: (check one) BookPamphlet/Brochure MagazineTV CBT (computer-based training) MovieOther:	Bibliographical information: Author(s): Title: Year: Pages: Publisher: Internet address:	
Su	ummary of resource:		
Q	uestion(s) I want to ask my teacher about th	is resource:	
Re	solution of these questions—Did you discus	s this with your teacher?	
Eva	luation: Why is this source important to yo	ır study? Check all that apply.	
	Improved my knowledge base		
	Led me to other key areas in my topic to re-		
	Will be helpful in choosing colleges and/or	_	
	Focused me on an area that I want to discus	•	
	Will be used as a basis for product develop	nent	
	Will be a topic of one of my future speeche	5	
	Other:		

The TPSP was originally developed as a pilot targeting grades, 4, 8, and exit level. Most materials have been revised to address Primary, Intermediate, Middle School, and High School/Exit grade levels, however, users may find occasional references to the pilot grades.

Courtesy of Northside ISD Gifted/Talented Program



Copyright © 2006–2012 Texas Education Agency

Grades 6-8 Documentation

Click on the document name to go this page in this manual.

Document Name	Description of Use
Student Profile and Participation Agreement	Use this form to collect basic student information and to document student and parent agreement.
Letter to Students	Use this letter to outline an overview of TPSP, detail the support students can expect, timelines, and assessment information.
Letter to Parents/Guardians	Use this letter to outline an overview of TPSP, detail the school supports for the student, timelines, assessment information, and the parent/guardian role in the project.
Topic Submission and Approval	Use this form for students to identify their chosen project, provide justification for their choices, and identify supports.
Research Plan/Proposal	Use this form to facilitate the creation of a research plan and identify potential resources for students. *Job Aide included*
Project Due Dates for Students	Use this form to establish and document dates for project milestones and completion.
Product Proposal	Use this form to facilitate the creation of a plan to identify and create a product.
Middle School TPSP Assessment Rubric	Use this rubric to evaluate student performance on their selected task.
Periodic Progress Check	Use this form to document student progress at previously identified dates.
Weekly Planner	Students can use this form to identify daily and weekly goals related to their project.
Primary Resource Process Sheet	Students can use this form to document their learning from a primary resource.
Secondary Resource Process Sheet	Students can use this form to document their learning from a secondary resource.

Student Profile and Participation Agreement

Texas Performance Standards Project

MIDDLE SCHOOL GRADE LEVEL (6-8)

Student Profile and Participation Agree	ement
Name:	
School:	
Home Address:	
City:	_ Zip Code:
Student I.D. Number:	
Ethnicity (Circle one): African American Hispani	ic White Other
Gender (Circle one): Male Female	
Course enrolled in as a participant:	
	formance Standards Project. I agree to full I submit will not be returned to me, so I should keep that my project may be used for future training; if so,
Student signature:[Oate:
participation. I understand that written materials r	understand that my child's project may be used for
Parent/Guardian signature:	Date:
Printed name:	
Please return to your teacher.	

The TPSP was originally developed as a pilot targeting grades, 4, 8, and exit level. Most materials have been revised to address Primary, Intermediate, Middle School, and High School/Exit grade levels, however, users may find occasional references to the pilot grades.



Sample Student Letter

Dear Student:

Thank you for participating in the Texas Performance Standards Project! You will have the opportunity to explore one of your areas of interest in depth. If you are interested in science, you will conduct studies much as a laboratory scientist would do. If you would like to be a published poet, you might like to focus on taking a poem from conception to publication. Many students graduate from high school, and even college, without these valuable experiences.

You will be given a structure for your participation, but it will be up to you to identify an important question that is of interest to you to explore. Your project should reflect professional quality work in at least one of the following areas: English language arts and reading, mathematics, science, and/or social studies.

<u>Projects</u>

A project consists of the long-term development of a question or idea that is significant to professionals in the specified field of study. Grounded in the content of the Texas Essential Knowledge and Skills (TEKS), the project will develop an important content-area question or idea in depth and will not necessarily reflect broad content knowledge of the field. Additionally, the project will demonstrate the use of sophisticated and advanced research methods and the use of technology appropriate to the field of study. The project will result in learning that is demonstrated through products or performances appropriate to and comparable in quality to those of a professional who works in the field of study. A project consists of a product, abstract, process record, and presentation/question-and-answer session.

The selection of the format of the product must convey the knowledge and skills learned in the project. The **product** is the focus of the scoring process. This culmination of your comprehensive study must exhibit mastery of content and thinking skills. Developing the final product is the focus of your learning process. The final product may be in one of the following formats:

- A written product such as a formal paper, website, or literary work
- A performance such as an exhibit or theatrical production

Along with the product, you will submit a process record that documents your learning advancement. The process record may consist of, but is not limited to, an outline, log, journal, notes of mentor meetings, weekly progress reports, drafts of previous versions, and/or bibliography. The format of the process record should enable a reviewer to follow your learning throughout the project.

You will summarize the project in a formal abstract.

You will also make a **public presentation**, consisting of a brief explanation of the project and a **questionand-answer session** with the audience. I may have additional requirements.

The TPSP was originally developed as a pilot targeting grades, 4, 8, and exit level. Most materials have been revised to address Primary Intermediate, Middle School, and High School/Exit grade levels, however, users may find occasional references to the pilot grades.



Though page and time limits are not specified, the length of the product, abstract, process record, and public presentation should be sufficient to convey the information without being superfluous and thorough enough to communicate your message.

Support

You will be supported in a variety of ways during the course of this project.

- · The educator responsible for guiding you through the project is your teacher.
- A person with content expertise in your area of study and who works closely with you on the project will be your mentor.
- Other educators, such as counselors, library/media specialists, campus administrators, and district
 and regional gifted/talented coordinators, will help you locate resources and provide additional
 support as needed.

Timelines

You, your mentor, and I will establish interim timelines for the project and a final completion date. It is your responsibility to meet the obligations of the agreed-upon timeline. To receive continued school support for the project, you must show evidence of timely progress. If you repeatedly and substantively fail to meet agreed-upon timelines, you may be withdrawn from the project.

Project Assessment

A scoring guide will be applied to your final product. You should become very familiar with it and use it to assess your progress throughout the project. You, your mentor, and I will meet regularly to assess progress, revise plans, and provide feedback, based on the assessment rubric.

Please complete the profile, sign it, have your parent or guardian sign it, and return it to me. I look forward to working with you as we begin this project! Whenever you have questions, do not hesitate to contact me.

Sincerely,

Your Teacher

The TPSP was originally developed as a pilot targeting grades, 4, 8, and exit level. Most materials have been revised to address Prima Intermediate, Middle School, and High School/Exit grade levels, however, users may find occasional references to the pilot grades.



Sample Parent/Guardian Letter

Dear Parent/Guardian:

Your son/daughter has been selected to participate in the Texas Performance Standards Project! By participating in this project, he/she will have the opportunity to explore an area of academic interest in depth. Many students graduate from high school, and even college, without a professional experience of this type. For example, a student who is interested in science will have the opportunity to conduct a study comparable to that of a laboratory scientist. A student who would like to be a published author will focus on taking a piece of writing from conception to publication.

The program will give students a structure, but it will be up to them to identify an important question to explore in at least one of the following areas: English language arts and reading, mathematics, science, and social studies.

Projects

Students who are chosen to participate in this project may already be working on projects for another purpose. For example, a project may be developed to fulfill the requirement of an advanced measure of the Distinguished Achievement Program. Additionally, a project may be part of an Independent Study course or a class requirement. Each student and teacher should determine the best use(s) for his/her project. Whatever the ultimate use of the project, this section describes student projects that will be evaluated as part of this assessment system.

A project consists of the long-term development of a question or idea that is significant to professionals in the specified field of study. Grounded in the content of the Texas Essential Knowledge and Skills (TEKS), the project will develop an important content-area question or idea in depth and will not necessarily reflect broad content knowledge of the field. Additionally, the project will demonstrate the use of sophisticated and advanced research methods and the use of technology appropriate to the field of study. The project will result in learning that is demonstrated through products or performances appropriate to and comparable in quality to those of a professional who works in the field of study. A project consists of a product, abstract, process record, and presentation/question-and-answer session.

The selection of the format of the product must convey the knowledge and skills learned in the project. The **product** is the focus of the scoring process. This culmination of the student's comprehensive study must exhibit mastery of content and thinking skills. Developing the final product is the focus of the learning process. The final product may be in one of the following formats:

- A written product such as a formal paper, website, or literary work
- A performance such as an exhibit or theatrical production

Along with the product, the student will submit a process record that documents learning advancement. The process record may consist of, but is not limited to, an outline, log, journal, notes of mentor

The TPSP was originally developed as a pilot targeting grades, 4, 8, and exit level. Most materials have been revised to address Primary Intermediate, Middle School, and High School/Exit grade levels, however, users may find occasional references to the pilot grades.



meetings, weekly progress reports, drafts of previous versions, and/or bibliography. The format of the process record should enable a reviewer to follow the student's learning throughout the project.

The student will summarize the project in a formal abstract.

The student will also make a **public presentation**, consisting of a brief explanation of the project and a **question-and-answer session** with the audience.

Support from the School

The student will be supported in a variety of ways during the course of this project.

- · The educator responsible for guiding each student through the project is the teacher.
- A person with content expertise in the area of study of your child's project and who works
 closely on guiding the project will be the mentor.
- Other educators, such as counselors, library/media specialists, campus administrators, and district and regional gifted/talented coordinators, will help locate resources and provide other support as needed.

<u>Timelines</u>

The student, teacher, and mentor will establish interim timelines for the project and a final completion date. It is the student's responsibility to meet the obligations of the agreed-upon timeline. To receive continued school support for the project, students must show evidence of timely progress. If they repeatedly and substantively fail to meet agreed-upon timelines, the teacher, in consultation with the mentor, may withdraw students from the project.

Project Assessment

A scoring guide will be applied to the final product. You may wish to become familiar with it and help your son or daughter use it to assess his or her progress throughout the project. Along with the teacher and mentor, your son or daughter will regularly assess progress and revise plans, based on the scoring guide.

Parent/Guardian Roles

Because this project represents a significant amount of work on the part of your child, we ask that you be involved in the following ways.

- Help your child make a quality decision on a topic of study and a possible mentor.
- Check in with him or her frequently to see how the project is going and if extra encouragement may be needed to meet interim due dates.

Please sign the student profile in your child's manual to signify your approval of his/her participation in this project. I look forward to working with you and learning from you and your daughter or son as we begin this project! Whenever you have questions, do not he sitate to contact me.

Sincerely,

Project Teacher

The TPSP was originally developed as a pilot targeting grades, 4, 8, and exit level. Most materials have been revised to address Primar Intermediate, Middle School, and High School/Exit grade levels, however, users may find occasional references to the pilot grades.

Topic Submission and Approval

Texas Performance Standards Project

MIDDLE SCHOOL GRADE LEVEL (6-8)

Topic Submission and Approval
Student name:
Discipline(s) encompassed by topic:
English language arts and reading
Mathematics
Science
Social studies
Other
Topic or question to be explored:
Reasons for selecting this topic:
Resources (facilities, people, literature, software) I will need to develop proposal:
Student Signature: Date
Approved Not approved

The TPSP was originally developed as a pilot targeting grades, 4, 8, and exit level. Most materials have been revised to address Primary, Intermediate, Middle School, and High School/Exit grade levels, however, users may find occasional references to the pilot grades.

_ Date: _

Copyright © 2006-2012 Texas Education Agency

Teacher Signature: _____

Research Plan/Proposal Completion Job Aide

- 1. Access the form from the TPSP Guide or the TPSP Webpage.
- 2. Schedule a meeting time with your student to go over the document and fill out top section as much as possible before meeting:

	Research Plan/Proposal	
	Originator's Name:	School:
	Teacher's Name:	Company/Affiliation:
	Area of Study:	
	Scope of Proposed Work:	
		elated to your topic (check all that apply): Science Computer science
	Social studies	Art Business/accounting
		Music
J	eeting by having student complete	the Reasons for selecting section:
Re 1. 2. 3.	eeting by having student complete	the Reasons for selecting section:
Re 1. 2. 3.	eeting by having student complete	the Reasons for selecting section:
Re 1. 2. 3.	eeting by having student complete asons for selecting this topic: with student, identify and comple	the Reasons for selecting section: te the Resources section: es, etc.), literature (periodicals, journals, etc.), technology
Re 1. 2. 3.	eeting by having student complete asons for selecting this topic: with student, identify and comple Resources: The following facilities (librari (computers, Internet, software), and/or p	the Reasons for selecting section: te the Resources section: es, etc.), literature (periodicals, journals, etc.), technology
Re 1. 2. 3.	eeting by having student complete asons for selecting this topic: with student, identify and comple Resources: The following facilities (librari (computers, Internet, software), and/or p investigation at this time.	the Reasons for selecting section:
Re 1. 2. 3.	eeting by having student complete asons for selecting this topic: with student, identify and comple Resources: The following facilities (librari (computers, Internet, software), and/or p investigation at this time. 1.	the Reasons for selecting section: te the Resources section: es, etc.), literature (periodicals, journals, etc.), technology

Facilit					
comp	ate a discussion with salete their project and a				
	Knowledge and/or skills I must im computer language, how to use a	nprove in order to fully inve	estigate my topic (for e	example, a new	
	1. 2.				
	Which of the following may limit: Available resources Interest/commitment Complexity	Age restrictions	may apply. Cost Time lin	nits	
	student and teacher signal added:	gn completed for	rm, then send	home for parent signat	ture
	Student Signature	Teache	r Signature	Parent Signature	
الماما					
Add r	eturned form to docun	nentation folder.			

Research Plan/Proposal

Texas Performance Standards Project

Copyright © 2006–2012 Texas Education Agency

MIDDLE SCHOOL GRADE LEVEL (6-8)

Research Plan/Propo	osal	
Originator's Name: Teacher's Name: Area of Study: Scope of Proposed Work:		School: Company/Affiliation:
General areas of study tha Language arts Social studies Mathematics Personal/social developments Reasons for selecting this to 1. 2. 3.		copic (check all that apply): Computer science Business/accounting
		ure (periodicals, journals, etc.), technology , others) will be the principal resources for my
	_	investigate my topic (for example, a new elop a specialized vocabulary, learn CAD):
Which of the following ma Available resources Interest/commitment Complexity	Parental appro	s Cost val Time limits
Student Signature	Teacher Signature	Parent Signature
Recommendation:	Broaden/narrow topic Switch to a related topic	Change the emphasis Select a different topic
		vel. Most materials have been revised to address Primary, s may find occasional references to the pilot grades.

Courtesy of Northside ISD Gifted/Talented Program

Project Due Dates for Students

Texas Performance Standards Project

MIDDLE SCHOOL GRADE LEVEL (6-8)

Project Due Dates for Students

Major Tasks	Target Date	Completion Date
Complete Student Profile		
Select topic		
Identify mentor (if applicable)		
Submit proposal		
Identify and obtain resources necessary for project completion		
Schedule and participate in Periodic Progress Check #1		
Schedule and participate in Periodic Progress Check #2		
Schedule and participate in Periodic Progress Check #3		
Schedule and participate in Periodic Progress Check #4		
Complete Request to Schedule Judging		
Issue invitations to audience for public presentation		
Submit all written products for scoring		
Prepare a program for the audience		
Conduct public presentation and get feedback from audience		
Include self-assessment of presentation in your reflective journal		

The TPSP was originally developed as a pilot targeting grades, 4, 8, and exit level. Most materials have been revised to address Primary, Intermediate, Middle School, and High School/Exit grade levels, however, users may find occasional references to the pilot grades.

Product Proposal

Texas Performance Standards Project

MIDDLE SCHOOL GRADE LEVEL (6-8)

Product Proposal

Brainstorm your final product with your teacher and your family and then answer the questions below. Your proposal is not binding; however, be as accurate as possible at this time. **Write the timeline on the back.**

Describe your product in detail. Use the back of this page for more space.

With whom do you plan to share your product at the end of this investigation, and who will evaluate your work?

-		
Total estimated cost of product:		
4.	8.	
3.	7.	
2.	6.	
1.	5.	
List all the materials you need to		
12. Your product idea is crea	ative.	
11. It has a concrete format.		
study.		
10. It reflects complexity of	research and exhibits the suitable l	evel of difficulty for a nine-month
9. The costs of materials are		
	naterials necessary to complete it.	
7. It appeals to the interest	s of an audience.	
6. It provides a useful tool.	iete it within the time limits.	
4. It reflects a diversity of re 5. You will be able to comp	·	
3. It provides new informat		
2. Your project solves a pro		
1. Your product has applica		
Complete the following checklist	as you review your proposal:	
2.		
1.		
Reasons you selected this produc	t:	
,		

The TPSP was originally developed as a pilot targeting grades, 4, 8, and exit level. Most materials have been revised to address Primary, Intermediate, Middle School, and High School/Exit grade levels, however, users may find occasional references to the pilot grades.

Copyright © 2006–2012 Texas Education Agency

Courtesy of Northside ISD Gifted/Talented Program

Middle School TPSP Assessment Rubric Overview



The Middle School TPSP Assessment Rubric is divided into two sections: 1) Developing and Implementing a Research Plan: The Research Process and 2) Presentation of Learning: Product and Communication. Students and teachers should use the Middle School TPSP Assessment Rubric to guide the overall development of the project, the ongoing formative assessments, and the summative assessment.

The TPSP was originally developed as a pilot targeting grades, 4, 8, and exit level. Most materials have been revised to address Primary, Intermediate, Middle School, and High School/Exit grade levels, however, users may find occasional references to the pilot grades.

©2011 Texas Education Agency, All Rights Reserved 2011

MIDDLE SCHOOL ASSESSMENT RUBRIC

CATEGORY	Expert*	Practitioner	Apprentice	Novice		
I. DEVELOPING	I. DEVELOPING AND IMPLEMENTING A RESEARCH PLAN: RESEARCH PROCESS					
A. Development of Questions	Develops, refines, and clarifies provocative, openended questions about topic or novel problem, such that deep understanding of knowledge/skills of discipline can be conveyed	Develops, refines, and clarifies interesting, open- ended questions about topic or novel problem, such that substantive understanding of knowledge/skills of discipline can be conveyed	Develops pertinent open- ended questions about topic or novel problem, though inconsistent understanding of knowledge/skills of discipline may result from limited refinement and clarification of questions	Develops basic questions about topic or novel problem, such that only cursory understanding or knowledge/skills of discipline can be conveyed		
B. Research Methodology	Follows discipline-based research plan or model to engage in inquiry as a professional or practitioner in the profession or discipline would	Follows discipline-based research plan or model to engage in inquiry as a novice in the profession or discipline would	Follows discipline-based research plan or model, though some methodologies are generic	Inconsistently or inadequately follows research plan or model so that learning in discipline is not enhanced		
C. Sources of Information	Uses advanced processes to access full range of relevant sources in various formats	Uses standard processes to access full range of relevant sources in various formats	Uses basic processes to access information sources, often choosing most obvious and basic	Inconsistently or inadequately accesses relevant sources		

*Relative to grade level TEKS



MIDDLE SCHOOL ASSESSMENT RUBRIC

CATEGORY	Expert*	Practitioner	Apprentice	Novice
D. Collection of Data	Selects appropriate tools from array of discipline-specific tools/techniques to gather, record, organize, and document data as a professional or practitioner in the profession or discipline would	Uses limited number of discipline-specific tools/ techniques to gather, record, organize, and document data as a novice in the discipline would	Uses generic, though appropriate, research tools to gather, record, organize, and document data without creating awareness of multitude of available tools, often choosing most obvious	Inconsistently or inadequately uses generic research tools/techniques to gather, record, organize, and document data, often missing pertinent data
E. Analysis and Interpretation of Data	Uses advanced processes to examine data for connections across time, location, cultures, and disciplines; evaluate reliability, validity, and accuracy of findings; and suggest solutions for conflicts and disparities in data	Uses standard processes to examine data for connections across time, location, cultures, disciplines; evaluate reliability and validity of findings; and identify potential conflicts and disparities in data	Uses basic processes to make a few connections and note some conflicts and disparities	Inconsistently or inadequately analyzes data; forms misconceptions about content and data; and/or fails to recognize conflicts and disparities in data
F. Multiple Perspectives	Understands other perspectives, making own viewpoint more plausible through such considerations, and synthesizes, evaluates, and integrates multiple viewpoints	Understands another perspective, reflecting on thinking of others to clarify own thinking and partially integrates multiple viewpoints	Inconsistently recognizes multiple viewpoints and partially views a situation from another perspective	Views a situation from only one perspective and does not acknowledge multiple viewpoints

^{*}Relative to grade level TEKS



MIDDLE SCHOOL ASSESSMENT RUBRIC

CATEGORY	Expert*	Practitioner	Apprentice	Novice		
II. PRESENTATION OF LEARNING: PRODUCT AND COMMUNICATION						
A. Organization	Develops well-organized, sound product that evidences planning, reasoning, clarity of expression, and support of assertions with relevant details	Develops organized, basically sound product that evidences planning, reasoning, clarity of expression, and support of assertions with relevant details	Develops partially organized product that evidences some planning, but may lack consistent reasoning, clarity of expression, and support of assertions with relevant details	Develops product that lacks organization; evidences little planning, reasoning, clarity of expression, and/ or support of assertions with relevant details		
B. Depth of Understanding	Communicates sophisticated insights resulting from analysis of connections, patterns, and trends; carefully examines important relationships; and displays deep, well-beyondgrade-level understanding of knowledge/skills and underlying themes/principles of discipline	Communicates coherent analysis of connections, patterns, and trends; identifies some important relationships; and displays on or beyond grade level, substantive understanding of knowledge/skills and underlying themes/principles of discipline	Communicates analysis of some connections, patterns, and trends; identifies at least one important relationship; and displays minimal grade level, inconsistent understanding of knowledge/skills and underlying themes/principles of discipline	Misses significant connections, patterns, and trends; omits important relationships; and displays below grade level, cursory understanding of knowledge/skills and underlying themes/ principles of discipline		

*Relative to grade level TEKS



Texas Performance Standards Project

MIDDLE SCHOOL ASSESSMENT RUBRIC

CATEGORY	Expert*	Practitioner	Apprentice	Novice
C. Impact	Extends knowledge/skills of discipline to understand, how professionals work in field of study, and generates unique, plausible solutions to answer research questions and solve novel problems	Applies knowledge/skills of discipline to understand a variety of new contexts, and generates creative, workable solutions to answer research questions and solve novel problems	Relates knowledge/skills of discipline to understand the world around him/her, and generates routine, workable solutions to answer research questions and solve novel problems	Makes few connections between knowledge/skills of discipline and personal experiences in everyday life, and lacks workable or plausible solutions to answer research questions or solve novel problems
D. Delivery	Uses highly effective communication techniques, including data to support assertions; clear, pertinent examples; and easy-to-follow reasoning	Uses effective communication techniques, including support of assertions with some data; pertinent examples; and generally easy-to-follow reasoning	Generally uses clear communication techniques, though inconclusive or irrelevant data support some assertions; some connections may be unclear; and reasoning may have gaps	Uses communication techniques that prevent audience/reader/reviewer from following thinking, reasoning, and logic, and/ or inconsistently supports assertions with data
E. Vocabulary of Disciplinarian	Effectively integrates vocabulary of discipline to convey in-depth understandings, and communicates deep understanding of relationship between discipline and self	Uses vocabulary of discipline to convey substantive understandings, and communicates understanding of relationship between discipline and self	Uses some vocabulary of discipline to convey understandings that may be inconsistent, and communicates shallow understanding of relationship between discipline and self	Misuses or ignores vocabulary of discipline; conveys only cursory understandings; and does not communicate understanding of relationship between discipline and self



^{*}Relative to grade level TEKS

Texas Perfo	ormance S	Stand	lard	s Pro	ect
-------------	-----------	-------	------	-------	-----

MIDDLE SCHOOL ASSESSMENT DOCUMENTATION

Cture	ont I	Mana.
2000		Name:

Students and teachers should use the rubric to guide the overall development of the project as well as summative assessment. Ongoing formative assessment will provide the student with consistent feedback necessary to achieve the state goal for developing advanced level products and/or performances.

Developing and In	nplementing a Research	Plan: Research Process	
	Assessment 1	Assessment 2	Assessment 3
Highlights			
Recommendations			
Additional Comments			10.00 - 2000-0000-000-000-000-000-000-000-0

Note: Make additional copies of documentation page to meet ongoing assessment needs of student.



Texas Performance Standards Project

MIDDLE SCHOOL ASSESSMENT DOCUMENTATION

Student Name:

Students and teachers should use the rubric to guide the overall development of the project as well as summative assessment. Ongoing formative assessment will provide the student with consistent feedback necessary to achieve the state goal for developing advanced level products and/or performances.

Presentation of Le	earning: Product and Com	nmunication	
	Assessment 1	Assessment 2	Assessment 3
Highlights			
Recommendations			
Additional Comments			NESAS PARPANANCE STARPAGOS PROJECT

Note: Make additional copies of documentation page to meet ongoing assessment needs of student.



Weekly Planner	
Date:	
Week's Goal(s): (Make sure you complete	these goals this week.)
Monday:	(To be completed the week after you set the goals written above.) 1. Which of the goals written above did you accomplish?
Tuesday:	
Wednesday:	
Thursday:	2. If you did not accomplish all of your goals, what prevented you from this?
Friday:	

The TPSP was originally developed as a pilot targeting grades, 4, 8, and exit level. Most materials have been revised to address Primary, Intermediate, Middle School, and High School/Exit grade levels, however, users may find occasional references to the pilot grades.



Copyright © 2006–2012 Texas Education Agency

Courtesy of Judy Hooper, Northside ISD

Periodic Progress Check

Texas Performance Standards Project

MIDDLE SCHOOL GRADE LEVEL (6-8)

Periodic Progress Check		
Student Name:		Date of meeting:
In attendance:		
What have you accomplished since th	e last progress check?	
2. Review the assessment rubric. Which	descriptions best describ	e your project to date? Why?
3. What strengths were noted in this me	eeting?	
4. What areas were targeted for improv	ement?	
5. What are your next steps?		
6. Do you need any special assistance to	accomplish those steps?	If so, what kind and from whom?
Other notes:		
Participant signatures:		
Student	Teacher	

The TPSP was originally developed as a pilot targeting grades, 4, 8, and exit level. Most materials have been revised to address Primary, Intermediate, Middle School, and High School/Exit grade levels, however, users may find occasional references to the pilot grades.

Primary Resource Process Sheet

Texas Performance Standards Project

Copyright © 2006–2012 Texas Education Agency

MIDDLE SCHOOL GRADE LEVEL (6-8)

Courtesy of Northside ISD Gifted/Talented Program

Prim	ary Resource Process Sn	eet	
	nt name: t of Primary Resource:	Date submitted:	
,			
	of Primary Resource (e.g., interv lings, public opinion poll):	riew, book, memoir, letters, speech, photograph, audio or video	•
Verifyi	ng signature:	(parent, teacher)	
Sum	mary description of primary	resource:	
Oue	ction(s) I want to ask my tea	scher about this primary resource:	
Que	scion(s) i want to ask my tea	icher about this primary resource.	
	_	nportant to your study? Check all that apply.	
	Improved my knowledge base Led me to other key areas in n		
		leges and/or further courses to study	
		want to discuss with my teacher	
	Will be used as a basis for pro		
	Will be a topic of one of my fu		
	Other		
		ing grades, 4, 8, and exit level. Most materials have been revised to address Primary, grade levels, however, users may find occasional references to the pilot grades.	0

Secondary Resource Process Sheet

Texas Performance Standards Project

MIDDLE SCHOOL GRADE LEVEL (6-8)

Secondary Resource Process Sheet

Stud	dent name:	Date submit	ited:	
=	e of resource: (check one) BookPamphlet/Brochure MagazineTV CBT (computer-based training) MovieOther:	Bibliographi Author(s): Title: Year: Publisher: Internet add	Pages:	
Su	immary of resource:			
Q	uestion(s) I want to ask my teacher about this res	ource:		
Res	solution of these questions—Did you discuss this	with your to	eacher?	
Eva	lluation: Why is this source important to your stu	dy? Check a	all that apply.	
	Improved my knowledge base			
	Led me to other key areas in my topic to research			
	Will be helpful in choosing colleges and/or furthe			
	Focused me on an area that I want to discuss with	n my teache	r	
	Will be used as a basis for product development			
	Will be a topic of one of my future speeches Other:			

The TPSP was originally developed as a pilot targeting grades, 4, 8, and exit level. Most materials have been revised to address Primary, Intermediate, Middle School, and High School/Exit grade levels, however, users may find occasional references to the pilot grades.

الا

Copyright © 2006–2012 Texas Education Agency

Courtesy of Northside ISD Gifted/Talented Program

Grades 9-12 Documentation

Click on the document name to go this page in this manual.

Document Name	Description of Use
Student Profile and Participation Agreement	Use this form to collect basic student information and to document student and parent agreement.
Letter to Students	Use this letter to outline an overview of TPSP, detail the support students can expect, timelines, and assessment information.
Letter to Parents/Guardians	Use this letter to outline an overview of TPSP, detail the school supports for the student, timelines, assessment information, and the parent/guardian role in the project.
Topic Submission and Approval	Use this form for students to identify their chosen project, provide justification for their choices, and identify supports.
Research Plan/Proposal	Use this form to facilitate the creation of a research plan and identify potential resources for students. *Job Aide included*
Project Due Dates for Students	Use this form to establish and document dates for project milestones and completion.
Product Proposal	Use this form to facilitate the creation of a plan to identify and create a product.
High School/Exit Level TPSP Assessment Rubric	Use this rubric to evaluate student performance on their selected task.
Periodic Progress Check	Use this form to document student progress at previously identified dates.
Weekly Planner	Students can use this form to identify daily and weekly goals related to their project.
Primary Resource Process Sheet	Students can use this form to document their learning from a primary resource.
Secondary Resource Process Sheet	Students can use this form to document their learning from a secondary resource.
Letter to Mentor	Use this letter if a student has an outside mentor to provide an overview of TPSP, mentor supports for the students, timelines, and assessment information.
Mentoring Guidelines	Use this form to provide mentor's with an outline of their role and responsibilities.

Student Profile and Participation Agreement

Texas Performance Standards Project

HIGH SCHOOL/EXIT LEVEL (9-12)

Student Profile and Participation Agreement Name: School: _____ Grade: _____ Home Address: _____ Zip Code: _____ City: ___ Student I.D. Number: Ethnicity (Circle one): African American Hispanic White Other Gender (Circle one): Male Female Course enrolled in as a participant: For students: I am aware of the requirements for the Texas Performance Standards Project. I agree to full participation. I understand that written materials I submit will not be returned to me, so I should keep copies of everything submitted. I also understand that my project may be used for future training; if so, every effort will be made to disguise my identity. Student signature: _____ Date: _____ For parents/guardians: I am aware of the requirements for the Texas Performance Standards Project. I approve of my child's participation. I understand that written materials my child submits will not be returned, so he/she should keep copies of everything submitted. I also understand that my child's project may be used for future training; if so, every effort will be made to disguise his/her identity. Parent/Guardian signature: ______ Date: _____ Printed name: Please return to your teacher.

The TPSP was originally developed as a pilot targeting grades, 4, 8, and exit level. Most materials have been revised to address Primary, Intermediate, Middle School, and High School/Exit grade levels, however, users may find occasional references to the pilot grades.

Letter to Students

Texas Performance Standards Project

HIGH SCHOOL/EXIT LEVEL (9-12

Sample Student Letter

Dear Student:

Thank you for participating in the Texas Performance Standards Project! You will have the opportunity to explore one of your areas of interest in depth. If you are interested in science, you will conduct studies much as a laboratory scientist would do. If you would like to be a published poet, you might like to focus on taking a poem from conception to publication. Many students graduate from high school, and even college, without these valuable experiences.

You will be given a structure for your participation, but it will be up to you to identify an important question that is of interest to you to explore. Your project should reflect professional quality work in at least one of the following areas: English language arts and reading, mathematics, science, and/or social studies.

Projects

A project consists of the long-term development of a question or idea that is significant to professionals in the specified field of study. Grounded in the content of the Texas Essential Knowledge and Skills (TEKS), the project will develop an important content-area question or idea in depth and will not necessarily reflect broad content knowledge of the field. Additionally, the project will demonstrate the use of sophisticated and advanced research methods and the use of technology appropriate to the field of study. The project will result in learning that is demonstrated through products or performances appropriate to and comparable in quality to those of a professional who works in the field of study. A project consists of a product, abstract, process record, and presentation/question-and-answer session.

The selection of the format of the product must convey the knowledge and skills learned in the project. The **product** is the focus of the scoring process. This culmination of your comprehensive study must exhibit mastery of content and thinking skills. Developing the final product is the focus of your learning process. The final product may be in one of the following formats:

- A written product such as a formal paper, website, or literary work
- · A performance such as an exhibit or theatrical production

Along with the product, you will submit a process record that documents your learning advancement. The process record may consist of, but is not limited to, an outline, log, journal, notes of mentor meetings, weekly progress reports, drafts of previous versions, and/or bibliography. The format of the process record should enable a reviewer to follow your learning throughout the project.

You will summarize the project in a formal abstract.

You will also make a **public presentation**, consisting of a brief explanation of the project and a **question**and-answer session with the audience. I may have additional requirements.

The TPSP was originally developed as a pilot targeting grades, 4, 8, and exit level. Most materials have been revised to address Primary Intermediate, Middle School, and High School/Exit grade levels, however, users may find occasional references to the pilot grades.

Texas Performance Standards Project

HIGH SCHOOL/EXIT LEVEL (9-12)

Though page and time limits are not specified, the length of the product, abstract, process record, and public presentation should be sufficient to convey the information without being superfluous and thorough enough to communicate your message.

Support

You will be supported in a variety of ways during the course of this project.

- The educator responsible for guiding you through the project is your teacher.
- A person with content expertise in your area of study and who works closely with you on the project will be your mentor.
- Other educators, such as counselors, library/media specialists, campus administrators, and district
 and regional gifted/talented coordinators, will help you locate resources and provide additional
 support as needed.

Timelines

You, your mentor, and I will establish interim timelines for the project and a final completion date. It is your responsibility to meet the obligations of the agreed-upon timeline. To receive continued school support for the project, you must show evidence of timely progress. If you repeatedly and substantively fail to meet agreed-upon timelines, you may be withdrawn from the project.

Project Assessment

A scoring guide will be applied to your final product. You should become very familiar with it and use it to assess your progress throughout the project. You, your mentor, and I will meet regularly to assess progress, revise plans, and provide feedback, based on the assessment rubric.

Please complete the profile, sign it, have your parent or guardian sign it, and return it to me. I look forward to working with you as we begin this project! Whenever you have questions, do not hesitate to contact me.

Sincerely,

Your Teacher

The TPSP was originally developed as a pilot targeting grades, 4, 8, and exit level. Most materials have been revised to address Primar Intermediate, Middle School, and High School/Exit grade levels, however, users may find occasional references to the pilot grades.



Letter to Parent/Guardian

Texas Performance Standards Project

HIGH SCHOOL/EXIT LEVEL (9-12

Sample Parent/Guardian Letter

Dear Parent/Guardian:

Your son/daughter has been selected to participate in the Texas Performance Standards Project! By participating in this project, he/she will have the opportunity to explore an area of academic interest in depth. Many students graduate from high school, and even college, without a professional experience of this type. For example, a student who is interested in science will have the opportunity to conduct a study comparable to that of a laboratory scientist. A student who would like to be a published author will focus on taking a piece of writing from conception to publication.

The program will give students a structure, but it will be up to them to identify an important question to explore in at least one of the following areas: English language arts and reading, mathematics, science, and social studies.

Projects

Students who are chosen to participate in this project may already be working on projects for another purpose. For example, a project may be developed to fulfill the requirement of an advanced measure of the Distinguished Achievement Program. Additionally, a project may be part of an Independent Study course or a class requirement. Each student and teacher should determine the best use(s) for his/her project. Whatever the ultimate use of the project, this section describes student projects that will be evaluated as part of this assessment system.

A project consists of the long-term development of a question or idea that is significant to professionals in the specified field of study. Grounded in the content of the Texas Essential Knowledge and Skills (TEKS), the project will develop an important content-area question or idea in depth and will not necessarily reflect broad content knowledge of the field. Additionally, the project will demonstrate the use of sophisticated and advanced research methods and the use of technology appropriate to the field of study. The project will result in learning that is demonstrated through products or performances appropriate to and comparable in quality to those of a professional who works in the field of study. A project consists of a product, abstract, process record, and presentation/question-and-answer session.

The selection of the format of the product must convey the knowledge and skills learned in the project. The **product** is the focus of the scoring process. This culmination of the student's comprehensive study must exhibit mastery of content and thinking skills. Developing the final product is the focus of the learning process. The final product may be in one of the following formats:

- · A written product such as a formal paper, website, or literary work
- A performance such as an exhibit or theatrical production

Along with the product, the student will submit a **process record** that documents learning advancement. The process record may consist of, but is not limited to, an outline, log, journal, notes of mentor

The TPSP was originally developed as a pilot targeting grades, 4, 8, and exit level. Most materials have been revised to address Primar Intermediate, Middle School, and High School/Exit grade levels, however, users may find occasional references to the pilot grades.

ااا

meetings, weekly progress reports, drafts of previous versions, and/or bibliography. The format of the process record should enable a reviewer to follow the student's learning throughout the project.

The student will summarize the project in a formal abstract.

The student will also make a **public presentation**, consisting of a brief explanation of the project and a **question-and-answer session** with the audience.

Support from the School

The student will be supported in a variety of ways during the course of this project.

- · The educator responsible for guiding each student through the project is the teacher.
- A person with content expertise in the area of study of your child's project and who works closely on guiding the project will be the mentor.
- Other educators, such as counselors, library/media specialists, campus administrators, and district and regional gifted/talented coordinators, will help locate resources and provide other support as needed.

Timelines

The student, teacher, and mentor will establish interim timelines for the project and a final completion date. It is the student's responsibility to meet the obligations of the agreed-upon timeline. To receive continued school support for the project, students must show evidence of timely progress. If they repeatedly and substantively fail to meet agreed-upon timelines, the teacher, in consultation with the mentor, may withdraw students from the project.

Project Assessment

A scoring guide will be applied to the final product. You may wish to become familiar with it and help your son or daughter use it to assess his or her progress throughout the project. Along with the teacher and mentor, your son or daughter will regularly assess progress and revise plans, based on the scoring guide.

Parent/Guardian Roles

Because this project represents a significant amount of work on the part of your child, we ask that you be involved in the following ways.

- Help your child make a quality decision on a topic of study and a possible mentor.
- Check in with him or her frequently to see how the project is going and if extra encouragement may be needed to meet interim due dates.

Please sign the student profile in your child's manual to signify your approval of his/her participation in this project. I look forward to working with you and learning from you and your daughter or son as we begin this project! Whenever you have questions, do not he sitate to contact me.

Sincerely,

Project Teacher

The TPSP was originally developed as a pilot targeting grades, 4, 8, and exit level. Most materials have been revised to address Primary Intermediate, Middle School, and High School/Exit grade levels, however, users may find occasional references to the pilot grades.

Topic Submission and Approval

Texas Performance Standards Project

HIGH SCHOOL/EXIT LEVEL (9-12)

Topic Submission and Approval
Student name:
Discipline(s) encompassed by topic:
English language arts and reading
Mathematics
Science
Social studies
Other
Topic or question to be explored:
Reasons for selecting this topic:
Resources (facilities, people, literature) I will need to develop proposal:
Student Signature: Date
Approved Not approved
Teacher Signature: Date:

The TPSP was originally developed as a pilot targeting grades, 4, 8, and exit level. Most materials have been revised to address Primary, Intermediate, Middle School, and High School/Exit grade levels, however, users may find occasional references to the pilot grades.

Copyright © 2006–2012 Texas Education Agency



Research Plan/Proposal Completion Job Aide

- 1. Access the form from the TPSP Guide or the TPSP Webpage.
- 2. Schedule a meeting time with your student to go over the document and fill out top section as much as possible before meeting:

	Originator's Name:	School:
	Teacher's Name:	Company/Affiliation:
	Area of Study:	
	Scope of Proposed Work:	
	General areas of study that area clo	sely related to your topic (check all that apply):
	Language arts	Science Computer science
	Social studies	Art Business/accounting
	Mathematics	Music
	Personal/social development	Other
3. B€	Personal/social development segin meeting by having student comple Reasons for selecting this topic:	
3. Be	egin meeting by having student comple	
	Reasons for selecting this topic: 1. 2.	ete the Reasons for selecting section:
	Reasons for selecting this topic: 1. 2. 3. Together with student, identify and com	ete the Reasons for selecting section:
	Reasons for selecting this topic: 1. 2. 3. Ogether with student, identify and com Resources: The following facilities (II (computers, Internet, software), and	ete the Reasons for selecting section: plete the Resources section: braries, etc.), literature (periodicals, journals, etc.), technology
	Reasons for selecting this topic: 1. 2. 3. Together with student, identify and com Resources: The following facilities (II (computers, Internet, software), and investigation at this time.	ete the Reasons for selecting section: plete the Resources section: braries, etc.), literature (periodicals, journals, etc.), technology
	Reasons for selecting this topic: 1. 2. 3. Together with student, identify and com Resources: The following facilities (II (computers, Internet, software), and investigation at this time. 1.	ete the Reasons for selecting section: plete the Resources section: braries, etc.), literature (periodicals, journals, etc.), technology

Complete their project and anything that may limit their project: Knowledge and/or skills I must improve in order to fully investigate my topic (for example, a new computer language, how to use a particular library, develop a specialized vocabulary, learn CAD): 1. 2. Which of the following may limit this study? Check any that may apply. Available resources Age restrictions Cost Interest/commitment Parental approval Time limits Complexity Transportation Have student and teacher sign completed form, then send home for parent signature to be added: Student Signature Teacher Signature Parent Signature Add returned form to documentation folder.	. Facili	tate a di	scussion with studen	nt to identify the knowled	dge/skills necessary to
computer language, how to use a particular library, develop a specialized vocabulary, learn CAD): 1. 2. Which of the following may limit this study? Check any that may apply. Available resources Age restrictions Cost Interest/commitment Parental approval Time limits Complexity Transportation Have student and teacher sign completed form, then send home for parent signature to be added: Student Signature Teacher Signature Parent Signature					
Available resourcesAge restrictionsCostTime limitsComplexityTransportationTime limitsTime limitsTomplexityTransportationTime limitsTomplexityTransportationTime limitsTomplexityTime limitsTime limitsTomplexity		computer 1.			
to be added: Student Signature Teacher Signature Parent Signatu		Avail	able resources A rest/commitment F	Age restrictions Cost Parental approval Time lir	mits
			and teacher sign co	mpleted form, then send	l home for parent signature
Add returned form to documentation folder.			Student Signature	Teacher Signature	Parent Signature
	. Addı	returned	form to documenta	tion folder.	
	Addı	returned	form to documenta	tion folder.	

Research Plan/Proposal

Texas Performance Standards Project

Research Plan/Propo	sal	
Originator's Name: Teacher's Name: Area of Study: Scope of Proposed Work:		School: Company/Affiliation:
General areas of study that Language arts Social studies Mathematics Personal/social develo	area closely related to your t Science Art Music ppment Other	Computer science Business/accounting
Reasons for selecting this to 1. 2. 3.	opic:	
(computers, Internet, softw investigation at this time.		ure (periodicals, journals, etc.), technology , others) will be the principal resources for my
1. 2. 3. 4.		
	-	investigate my topic (for example, a new lop a specialized vocabulary, learn CAD):
	limit this study? Check any ti Age restrictions Parental appro Transportation	s Cost val Time limits
Student Signature	Teacher Signature	Parent Signature
Recommendation:	Broaden/narrow topic Switch to a related topic	Change the emphasis Select a different topic
		rel. Most materials have been revised to address Primary, s may find occasional references to the pilot grades.

Copyright © 2006–2012 Texas Education Agency

Courtesy of Northside ISD Gifted/Talented Program

Project Due Dates for Students

Texas Performance Standards Project

HIGH SCHOOL/EXIT LEVEL (9-12

Project Due Dates for Students

Major Tasks	Target Date	Completion Date
Complete Student Profile		
Select topic		
Identify mentor (if applicable)		
Submit proposal		
Identify and obtain resources necessary for project completion		
Schedule and participate in Periodic Progress Check #1		
Schedule and participate in Periodic Progress Check #2		
Schedule and participate in Periodic Progress Check #3		
Schedule and participate in Periodic Progress Check #4		
Complete Request to Schedule Judging		
Issue invitations to audience for public presentation		
Submit all written products for scoring		
Prepare a program for the audience		
Conduct public presentation and get feedback from audience		
Include self-assessment of presentation in your reflective journal		

The TPSP was originally developed as a pilot targeting grades, 4, 8, and exit level. Most materials have been revised to address Primary, Intermediate, Middle School, and High School/Exit grade levels, however, users may find occasional references to the pilot grades.



Product Proposal

Texas Performance Standards Project

HIGH SCHOOL/EXIT LEVEL (9-12)

Product Proposal

Brainstorm your final product with your teacher and your family and then answer the questions below. Your proposal is not binding; however, be as accurate as possible at this time. **Write the timeline on the back.**

Describe your product in detail. Use the back of this page for more space.

With whom do you plan to share your product at the end of this investigation, and who will evaluate your work?

Reasons you selected this pro 1. 2.	oduct:	
1. Your product has ap 2. Your project solves a 3. It provides new info 4. It reflects a diversity 5. You will be able to c 6. It provides a useful t 7. It appeals to the into 8. You have access to t 9. The costs of materia	rmation. of research resources. omplete it within the time limits. tool. erests of an audience. the materials necessary to complete it. sls are within your budget. ty of research and exhibits the suitable legerate.	vel of difficulty for a nine-month
List all the materials you nee 1. 2. 3. 4. Total estimated cost of productions	5. 6. 7. 8.	
Student Signature	Parent Signature	Teacher Signature

The TPSP was originally developed as a pilot targeting grades, 4, 8, and exit level. Most materials have been revised to address Primary, Intermediate, Middle School, and High School/Exit grade levels, however, users may find occasional references to the pilot grades.



Copyright © 2006–2012 Texas Education Agency

Courtesy of Northside ISD Gifted/Talented Program

High School/Exit Level TPSP Assessment Rubric Overview



The High School/Exit Level TPSP Assessment Rubric is divided into two sections: 1) Developing and Implementing a Research Plan: The Research Process and 2) Presentation of Learning: Product and Communication. Students, teachers, and mentors should use the High School/Exit Level TPSP Assessment Rubric to guide the overall development of the project, the ongoing formative assessments, and the summative assessment.

The TPSP was originally developed as a pilot targeting grades, 4, 8, and exit level. Most materials have been revised to address Primary, Intermediate, Middle School, and High School/Exit grade levels, however, users may find occasional references to the pilot grades.

©2011 Texas Education Agency, All Rights Reserved 2011

HIGH SCHOOL/EXIT LEVEL ASSESSMENT RUBRIC

CATEGORY	Expert*	Practitioner	Novice		
I. DEVELOPING AND IMPLEMENTING A RESEARCH PLAN: THE RESEARCH PROCESS					
A. Development of Questions	Develops, refines, and clarifies sophisticated, open-ended questions about a topic/issue that has potential to impact student, social groups, and field of study	Develops, refines, and clarifies complex, open-ended questions about a topic/issue that has limited potential to impact others but may significantly impact student	Develops basic questions and or/selects a topic/issue that lacks potential to have discernable impact on self and others		
B. Research Methodology	Uses advanced, innovative, and defensible methodologies of field of study without limiting project	Uses standard methodologies and standard processes of discipline in sound, systematic manner	Fails to use basic methodologies in sound manner and/or misuses processes of discipline		
C. Sources of Information	Creatively and ethically accesses full range of relevant, rich resources in various formats	Effectively and ethically accesses full range of relevant resources in various formats	Fails to access appropriate resources in a variety of formats, including the most basic resources, and/or fails to ethically access resources		
D. Collection of Data	Ethically and purposely uses tools, techniques, and processes of discipline to gather, record, organize, and document data	Ethically uses tools, techniques, and processes of discipline to gather, record, organize, and document data	Fails to utilize and document sources; inconsistently or inadequately gathers data; and/or uses processes in questionable manner		

*(Professional)

Students and teachers should use the rubric to guide the overall development of the project, the ongoing formative assessments, and the summative assessment.



HIGH SCHOOL/EXIT LEVEL ASSESSMENT RUBRIC

CATEGORY	Expert*	Practitioner	Novice
E. Analysis and Interpretation of Data	Appropriately applies in-depth knowledge/ skills of field to discover significant connections, trends, and patterns; establish reliability, validity, and accuracy of findings; and identify conflicts and disparities	Appropriately applies conventional knowledge/skills of field to discover connections, trends, and patterns; establish reliability, validity, and accuracy of findings; and identify potential conflicts and disparities	Inappropriately applies knowledge and skills of field, such that findings are questionable, inconsistent, or incomplete
F. Multiple Perspectives	Separates personal opinions from those of others, represents an understanding from another's perspective when appropriate, demonstrates empathy for others, and fully synthesizes multiple viewpoints	Occasionally separates personal opinions from those of others, represents understanding from another perspective when appropriate, expresses some understanding of other viewpoints, and partially integrates multiple viewpoints	Fails to distinguish personal opinions from those of others, view a situation from another perspective, and/or acknowledge multiple viewpoints
G. Ethics/ Unanswered Questions	Thoroughly examines unanswered questions and ethical concerns, such that ethics of product and supporting documentation are not questioned	Contemplates some unanswered questions and/or ethical concerns, and uses procedures and findings in an ethical manner	Appears to be unaware of ethical concerns or unanswered questions, and/or uses procedures and findings in a questionable manner

*(Professional)

Students and teachers should use the rubric to guide the overall development of the project, the ongoing formative assessments, and the summative assessment.



HIGH SCHOOL/EXIT LEVEL ASSESSMENT RUBRIC

CATEGORY	Expert*	Practitioner	Novice		
II. PRESENTATION	II. PRESENTATION OF LEARNING: PRODUCT AND COMMUNICATION				
and can stand on its own for professional but needs modification to stand on its o		product that is supported by sound, systematic use of standard methodologies but needs modification to stand on its own for professional review or jury, and as is,	Develops unsound product that lacks organization, is unsupported by sound use of basic methodologies, and needs extensive modifications before it could stand on its own for professional review or jury, and as is, requires extensive explanation		
B. Delivery	Uses clear, effective, creative communication techniques to reflect unique understanding of message and audience; makes innovative choice and use of technology, media, format, and style; and responds effectively to questions from experts	Uses clear communication techniques to reflect understanding of message and audience; makes adequate choice and use of technology, media, format, and style; and responds to questions from experts	Uses ineffective communication techniques and delivery skills that reflect little understanding of message and audience; makes inappropriate choice and use of technology, media, format, and style; and responds ineffectively or inappropriately to questions from experts		
C. Vocabulary of Disciplinarian	Effectively uses vocabulary of discipline appropriate for communicating project's purpose, research process and methodology, and resulting product	Uses vocabulary of discipline that is generally appropriate for communicating project's purpose, research process and methodology, and resulting product	Does not use vocabulary of discipline, and/ or misuses discipline-specific vocabulary for communicating project's purpose, research process and methodology, and resulting product		

*(Professional)

Students and teachers should use the rubric to guide the overall development of the project, the ongoing formative assessments, and the summative assessment.



HIGH SCHOOL/EXIT LEVEL ASSESSMENT RUBRIC

Originator and Inn	Originator and Innovator levels allow for assessment and recognition of final product above and beyond Expert (Professional) level. ATEGORY Originator Innovator Expert* Practitioner Novice				
CATEGORY					
D. Depth of Understanding	Provides unique, sophisticated analysis of connections, patterns, and trends; uncovers significant relationships to other fields; and displays extensive realworld understanding of underlying themes/ principles in relevant, significant, provocative product appropriate to field of study	Provides insightful analysis of connections, patterns, and trends; uncovers important relationships to other fields; and displays deep real-world understanding of underlying themes/ principles in significant, relevant product appropriate to field of study	Provides a coherent analysis of connections, patterns, and trends; uncovers distinct relationships to other disciplines; and displays solid real-world understanding of related themes/principles in relevant product appropriate to field of study	Notes connections, patterns, and trends; uncovers relationships to other disciplines; and displays basic understanding of related themes/principles in product appropriate to field of study	Fails to note connections, patterns, and trends; misses relationships to other disciplines; and/or displays sporadic or incomplete understanding of related themes/principles in product that may be inappropriate to field of study
E. Impact	Presents product new to field of study that has capacity to change understanding of professionals who work in field by suggesting new areas of exploration, generating innovative solutions to problem, developing new applications, proposing generalizations that transform familiar ideas into unfamiliar ideas, and/or stimulating new understanding in discipline	Presents product new to academic, business, artistic, scientific, or literary community in which student works; that generates new perspectives on problem and/or develops new solutions to problem to generate ideas for further consideration by professionals in discipline	Presents product comparable to that of professional in field of study that revises, reshapes, or deepens student's initial understanding of problem and develops an individual perspective on topic or issue studied to validate accepted understanding of discipline	Presents product that may have limited impact on others but has significant impact on student by advancing own understanding of discipline through reproducing knowledge and substantiating work of others	Presents product that fails to accurately reproduce standard knowledge resulting in no advancement of student's understanding of discipline, and/or creates misunderstandings or misconceptions, such that learning has insignificant impact on student

@2011 Texas Education Agency, All Rights Reserved 2011

Feedback regarding this document may be sent to Curriculum@tea.state.tx.us for review.

Texas Performance S	Standard	ls Proi	ect
---------------------	----------	---------	-----

HIGH SCHOOL/EXIT LEVEL ASSESSMENT DOCUMENTATION

Student Name:

Students, teachers, and mentors should use the rubric to guide the overall development of the project as well as summative assessment. Ongoing formative assessment will provide the student with consistent feedback necessary to achieve the state goal for developing professional quality products and/or performances.

Developing and Implementing a Research Plan: Research Process **Assessment 1 Assessment 2 Assessment 3 Highlights** Recommendations **Additional Comments**

Note: Make additional copies of documentation page to meet ongoing assessment needs of student.



HIGH SCHOOL/EXIT LEVEL ASSESSMENT DOCUMENTATION

Student Name:

Students, teachers, and mentors should use the rubric to guide the overall development of the project as well as summative assessment. Ongoing formative assessment will provide the student with consistent feedback necessary to achieve the state goal for developing professional quality products and/or performances.

Presentation of Learning: Product and Communication						
	Assessment 1	Assessment 2	Assessment 3			
Highlights						
Recommendations						
Additional Comments			Table Selection			

Note: Make additional copies of documentation page to meet ongoing assessment needs of student.



Weekly Planner

Texas Performance Standards Project

HIGH SCHOOL/EXIT LEVEL (9-12)

Weekly Planner	
Date:	
Week's Goal(s): (Make sure you complete t	these goals this week.)
Monday:	(To be completed the week after you set the goals written above.)
	 Which of the goals written above did you accomplish?
Tuesday:	
Wednesday:	
Thursday:	2. If you did not accomplish all of your goals, what prevented you from this?
Friday:	

The TPSP was originally developed as a pilot targeting grades, 4, 8, and exit level. Most materials have been revised to address Primary, Intermediate, Middle School, and High School/Exit grade levels, however, users may find occasional references to the pilot grades.



Copyright © 2006-2012 Texas Education Agency

Courtesy of Judy Hooper, Northside ISD

Primary Resource Process Sheet

Texas Performance Standards Project

Copyright © 2006–2012 Texas Education Agency

HIGH SCHOOL/EXIT LEVEL (9-12)

Prim	ary Resource Process She	eet
	nt name: ct of Primary Resource:	Date submitted:
	of Primary Resource (e.g., intervi lings, public opinion poll):	ew, book, memoir, letters, speech, photograph, audio or video
Verifyi	ing signature:	(parent, teacher)
Sun	nmary description of primary	resource:
Que	stion(s) I want to ask my tea	cher about this primary resource:
L		
		portant to your study? Check all that apply.
	Improved my knowledge base Led me to other key areas in m	v tonic to recearch
	_	
_	Focused me on an area that I w	eges and/or further courses to study
	Will be used as a basis for prod	-
	Will be a topic of one of my fut	
	Other	ore specified
П	Other	
		ng grades, 4, 8, and exit level. Most materials have been revised to address Primary, rade levels, however, users may find occasional references to the pilot grades.

113

Courtesy of Northside ISD Gifted/Talented Program

Secondary Resource Process Sheet

 avac Di		2011114	DOT VALUE	THE REPORT OF
CAGO III	erformance :	orani		

HIGH SCHOOL/EXIT LEVEL (9-12)

Sec	condary Resource Process Sheet			
Stu	dent name:	Date submit	ted:	
=	e of resource: (check one) BookPamphlet/Brochure MagazineTV CBT (computer-based training) MovieOther:	Bibliographi Author(s): Title: Year: Publisher: Internet add	cal information: Pages: dress:	
Sı	ımmary of resource:			
Q	uestion(s) I want to ask my teacher about this res	ource:		
Re	solution of these questions—Did you discuss this	with your te	eacher?	
	Led me to other key areas in my topic to research Will be helpful in choosing colleges and/or further courses to study Focused me on an area that I want to discuss with my teacher Will be used as a basis for product development Will be a topic of one of my future speeches			

The TPSP was originally developed as a pilot targeting grades, 4, 8, and exit level. Most materials have been revised to address Primary, Intermediate, Middle School, and High School/Exit grade levels, however, users may find occasional references to the pilot grades.



Copyright © 2006–2012 Texas Education Agency

Courtesy of Northside ISD Gifted/Talented Program

Letter to Mentor

Texas Performance Standards Project

HIGH SCHOOL/EXIT LEVEL (9-12)

Sample Mentor Letter

Dear Prospective Mentor:

The student who has contacted you has been selected to participate in the Performance Standards Project. By participating in this project, he/she will have the opportunity to explore an area of academic interest in depth. Many students graduate from high school, and even college, without a professional experience of this type. A student who is interested in science can conduct a study comparable to that of a laboratory scientist. A student who would like to be a published author, this project can focus on taking a piece of writing from conception to publication. Students will need experts in the field of study to guide them through the project. We hope that you will be able to help him or her in this endeavor.

Not only will you have the opportunity to see your field of expertise through the eyes of a high school student, but you will be contributing, along with many others across the state, to build a better understanding of the high levels of achievement that can be expected from students identified as gifted and talented who are completing their K-12 education in this state.

Projects 2 4 1

A project consists of the long-term development of a question or idea that is significant to professionals in the specified field of study. Grounded in the content of the Texas Essential Knowledge and Skills (TEKS), the project will develop an important content area question or idea in depth and will not necessarily reflect broad content knowledge of the field. Additionally, the project will demonstrate the use of sophisticated and advanced research methods and the use of technology appropriate to the field of study. The project will result in learning that is demonstrated through products or performances appropriate to and comparable in quality to those of a professional who works in the field of study. A project consists of a product, abstract, process record, and presentation/question-and-answer session.

The selection of the format of the product must convey the knowledge and skills learned in the project. The **product** is the focus of the scoring process. This culmination of the student's comprehensive study must exhibit mastery of content and thinking skills. Developing the final product is the focus of the learning process. The final product may be in one of the following formats:

- A written product such as a formal paper, website, or literary work
- A performance such as an exhibit or theatrical production

Along with the product, the student will submit a process record that documents learning advancement. The process record may consist of, but is not limited to, an outline, log, journal, notes of mentor meetings, weekly progress reports, drafts of previous versions, and/or bibliography. The format of the process record should enable a reviewer to follow the student's learning throughout the project.

The student will summarize the project in a formal abstract.

The student will also make a **public presentation**, consisting of a brief explanation of the project and a **question and answer session** with the audience.

The TPSP was originally developed as a pilot targeting grades, 4, 8, and exit level. Most materials have been revised to address Primar Intermediate, Middle School, and High School/Exit grade levels, however, users may find occasional references to the pilot grades.



Copyright © 2006–2012 Texas Education Agency

Support for Students

Students will be supported in a variety of ways during the course of this project:

- The educator responsible for guiding each student through the project is the teacher.
- You, as mentor, will share your professional experience and content expertise with the student during the course of the project. You will be responsible for:
 - o Providing the student with background and research guidance
 - o Maintaining regular contact with the student and the teacher
 - Being available to answer questions when the final product is judged
- Other educators, such as counselors, library/media specialists, campus administrators, and district and regional gifted/talented coordinators, will help locate resources and provide additional support as needed.

Timelines

You will help the student and teacher establish interim timelines for the project and a final completion date. It is the student's responsibility to meet the obligations of the agreed-upon timeline. To receive continued school support for the project, your protégé must show evidence of timely progress. If he/she repeatedly and substantively fails to meet agreed-upon timelines, the teacher, in consultation with you, may withdraw the student from the project. The forms included in this manual are provided as optional tools to help students meet timelines.

Project Assessment

A scoring guide will be applied to the final product. You may wish to become familiar with it and use it to help your protégé assess progress throughout the project.

Please complete the following mentor profile to signify your participation. The guidelines for mentoring in this manual will give you additional information. Because of the mentor's interactions with students in a school-sponsored activity, mentors must provide their driver's license numbers and agree to a criminal background check.

If you have any questions that your protégé cannot answer, please do not hesitate to contact me.

Sincerely, Project Teacher

Enclosure

The TPSP was originally developed as a pilot targeting grades, 4, 8, and exit level. Most materials have been revised to address Primar Intermediate, Middle School, and High School/Exit grade levels, however, users may find accasional references to the pilot grades.



Mentoring Guidelines

Texas Performance Standards Project

HIGH SCHOOL/EXIT LEVEL (9-12

Mentoring Guidelines

Partnerships that support students and their projects are a critical part of the Texas Performance Standards Project. One goal of the project is that participating students experience real-life, complex explorations and produce a final project that is comparable to a product produced by a professional in the field. As the guide with that kind of experience, the mentor has a responsibility and a special role to play in the development of the student.

Many kinds of mentoring models exist. Different mentors take on different roles or combinations of roles. Some of these roles include coach, expert, and buddy. At various times, you may choose to take some or all of these approaches to mentoring. At times, you may give guidance, acting in the expert role. At other times, you may encourage your protégé to solve problems independently by asking questions to stimulate thinking, acting in the coaching role.

The student who is asking you to be his or her mentor likely has many, if not all, of the following characteristics:

- Sustained curiosity, interest, and focus
- Minimal challenge by traditional curricula or teaching methods
- An intense interest in specific areas
- · An extensive vocabulary in the field of interest
- Personal responsibility and autonomy

Effective mentoring is based on building a trusting relationship between the mentor and protégé. Some tips for building a trusting relationship include:

- Understanding the roles of all project participants
- Establishing goals for the project and your role in it
- Establishing ground rules for the relationship; for example, frequency of meetings, length of meetings, preferred methods of communication during the periods between meetings, emergency contact methods
- Setting a purpose for each meeting. (In the beginning, you may assume more of this responsibility, but, as the project progresses, your protégé may take on more of this responsibility.)
- Establishing realistic, yet challenging, expectations for your protégé Maintaining the confidentiality of your protégé
- Recognizing the individual needs of your protégé. (Each student has unique interests, needs, and levels of maturity that will affect the student's need for support.)
- Building rapport with the student
- Being an advocate for your protégé
- Implementing effective communication with other project participants, including handling tensions that may arise
- · Disengaging from the mentoring relationship when necessary
- · Benefiting from your role as mentor

The TPSP was originally developed as a pilot targeting grades, 4, 8, and exit level. Most materials have been revised to address Primary, Intermediate, Middle School, and High School/Exit grade levels, however, users may find occasional references to the pilot grades.



Copyright © 2006-2012 Texas Education Agency

Mentors may use many strategies in helping their protégés with their projects, such as:

- Helping the protégé identify a question or topic for exploration that optimizes his or her chances for success. The topic should be of sufficient interest to the student to hold the student's interest for the specified period of time. Topics or questions should be narrow enough to allow for thorough exploration in the time allowed.
- Encouraging the participation of protégés in a variety of professional opportunities, including opportunities to observe and interview other professionals
- Using time with your protégé by effectively engaging in structured, meaningful activities
 Using technology to facilitate effective communication with your protégé. E-mail and telephone can be useful tools.
- Respecting the confidentiality of protégés
- Seeking assistance from the teacher if a mentoring relationship does not appear to be working
- Becoming familiar with the requirements of the project, as stated in the timelines and in the scoring guide, and help your protégé learn to evaluate his/her own progress using those tools
- Being willing to provide feedback and share professional practices with protégés
- · Offering support, but letting your protégé do the work

Mentors often ask about the level of collaboration with their protégés. In general, the kind of partnership you establish with your protégé should reflect accepted practices in your field. However you and your protégé decide to work, your protégé's final product and supporting documentation must be solely the student's work.

You are serving as a role model to your protégé. You may be the first professional your protégé has observed in a role that he or she may assume some day. The following guidelines may help if you feel uncomfortable with being a role model:

- · Don't be afraid to let your protégé know you're human
- Demonstrate commitment to your own professional growth and learning
- Be proud of the effort you are making to share your field with an interested student
- Keep a journal or log to track of your protégé's progress

The TPSP was originally developed as a pilot targeting grades, 4, 8, and exit level. Most materials have been revised to address Primar Intermediate, Middle School, and High School/Exit grade levels, however, users may find occasional references to the pilot grades.



Links to Grades K-2 Online Documentation

Links to Online Documents

Student Profile and Participation Agreement

Letter to Students

Letter to Parents

Topic Submission and Approval

Research Plan/Proposal

Project Due Dates for Students

Product Proposal

Primary Grade Level TPSP Assessment Rubric

<u>Overview</u>

Periodic Progress Check

Weekly Planner

Primary Resource Process Sheet

Secondary Resource Process Sheet

Links to Grades 3-5 Online Documentation

Links to Online Documents

Student Profile and Participation Agreement

Letter to Students

Letter to Parents

Topic Submission and Approval

Research Plan/Proposal

Project Due Dates for Students

Product Proposal

Intermediate TPSP Assessment Rubric Overview

Periodic Progress Check

Weekly Planner

Primary Resource Process Sheet

Secondary Resource Process Sheet

Links to Grades 6-8 Online Documentation

Links to Online Documents

Student Profile and Participation Agreement

Letter to Students

Letter to Parents

Topic Submission and Approval

Research Plan/Proposal

Project Due Dates for Students

Product Proposal

Middle School TPSP Assessment Rubric Overview

Periodic Progress Check

Weekly Planner

Primary Resource Process Sheet

Secondary Resource Process Sheet

Links to Grades 9-12 Online Documentation

Links to Online Documents

Student Profile and Participation Agreement

Letter to Students

Letter to Parents

Topic Submission and Approval

Research Plan/Proposal

Project Due Dates for Students

Product Proposal

High School/Exit Level TPSP Assessment Rubric Overview

Periodic Progress Check

Weekly Planner

Primary Resource Process Sheet

Secondary Resource Process Sheet

Letter to Mentor

Mentoring Guidelines